





MATERIAL HANDLING SOLUTIONS CATALOG





	Pages
Air Skids	
Steel Air Skid	10
Air Skid Rigging Kit	14
Air Skid Lift Glide	16
Air Caster Planks	
Aluminum Air Planks	18
Steel Air Planks	19
Air Caster Platforms	
Utility Platform	24
Air Caster Platforms	26
Pneumatic Power Tugger	28
Air Caster Transporters	
Air Caster Transporter	30
Air Caster Roll Transporter	32



	Pages
Battery Tuggers	
Battery Powered Tugger	38
Ride-on Tugger	40
GT Tugger	42
Coil Car Transporters	
Coil Car with Spike	44
Coil Car with Cradle	46
Coil Car with Tipper	48
Battery Transporters	
Pallet Transporter	50
Platform Transporter	52
Mold & Die Transporter	54
Flatbed Transporter Single-Drive	56
Flatbed Transporter Multi-Drive	57



Dagos



Pages

90

Tu	rn	ta	h	es
IU		ιu		CS

Turntables	
Air Caster Turntable	62
Flush Floor Air Caster Turntable	66
High Speed Air Caster Turntable	68
Precision Mechanical Turntable	72
Mechanical Turntable	76
High Capacity Mechanical Turntable	80
Welding Positioners	
Heavy Duty Head and Tailstock	82
Head and Tailstock	86
Two-Axis Positioner	88

Pallet Jack

Pneumatic Pallet Jack

Ergonomic

Pneumatic Lift	92
Self-Leveling Pneumatic Tilt	94
Pneumatic Tilt	96
Mechanical Rotate	98
Hydraulic Lift	100
Hydraulic 90° Upender	102



Overview Full Service Solution




State of the Art Facility

Our equipment is built in our state of the art facility in Decatur, IL. with 65,000 sq. ft. of manufacturing space, we have heavily invested into having excellent equipment and processes to meet our lead times for our customers.

- SolidWorks Design Software and Product **Data Management System**
- **FEA Validation**
- 92.3% 5 Year Average On-Time-Delivery
- In-House Design, Reduction, Fabrication, Assembly, Machining and Painting



65,000 Sq. Ft. Facility on multiple projects concurrently.



Solidworks & PDM

Scale of manufacturing gives us the flexibility to work Our Engineering team designs all of our products in SolidWorks PDM, and test them using FEA analysis before fabrication.





Fiber Laser

State of the art fiber laser system allows us to precisely cut parts in our facility.



Panel Building

In-house controls division allows us to reduce lead times with in house programming.



Fabrication

All of our steel frame fabrication is done in house with notched & tabbed construction.



Machining In house machining reduces lead times as we don't need to outsource specialty parts.

Engineering Overview Custom Engineering



Align Production Systems offers a whole suite of custom engineering & robotics integrations solutions. Our engineering & manufacturing teams will work from start to finish to create the perfect solution to your manufacturing or material handling need.

- End-to-End Solution Provider
- In-House Engineering Team
- State of the Art Facility



Locomotive Air Caster Shuttle

Air Caster Manufacturing Bay Shuttle System with deck rails for Locomotive Manufacturer.



CMM Air Caster Transporter Guided Air Caster Transporter with CMM Pallet System designed for Mining Truck Manufacturer.





Two-Axis Positioning Cart

Battery Powered Vehicle with Two-Axis Positioning System for Con-Ag Equipment Manufacturer.



Quick Mold & Die Changer

Custom engineered Mold & Die Changers are designed to maximize safety and efficiency.



Battery Transporter

All-electric battery powered transporters are built to Air Caster Transporter with RF Controls, Integrated your capacity, size, and stroke requirements.



Air Caster Transporter

Hose Reels and 200 Ton Capacity.





Platform with Radioactive Shield

Air Caster Platform built with radioactive shielding for transporting hazardous materials.



Starliner Space Capsule NASA capsule weighing 30,000 lbs. being moved on Airfloat Air Skids.



Mining Truck Assembly

Mining Truck OEM transformed their single rail to a multi-rail assembly line with a Flush Floor Turntable. robots to increase production efficiency.



Glass Rack Handling

Robotic Turntables interface with glass handling





Inverted Belt Lift

10,000 lbs. capacity Inverted ceiling belt lift with a secondary safety hydraulic lock.



Chain Conveyor System

Custom system with integrated lifts, roll-overs, over head lifting, and automated sorting.



Wheeled Cart with Lift Glides

Custom wheeled cart that utilizes Lift Glides for heavier loads and uses Hedin Battery Tugger.




Hydraulic Upender with Tooling Hydraulic Upender with custom fixture for Con-Ag equipment manufacturer.

Air Caster Overview Airfloat Air Casters

Product Videos



Interactive PDF



Airfloat Air Casters are pneumatic devices that form a lubricating film of air between the load and floor surface, similar to that of a hovercraft or an air hockey table. These are a great solution for moving and positioning heavy and difficult loads with low friction, omnidirectional movement. Designed with slide-out trays, our casters are able to be serviced without having to remove the load.

Common Air Caster Myths

"It's really loud..."

Air Casters operating at capacity produce under 70 decibels of noise, which is barely noticeable in most operating environments.

"It creates a lot of dust..."

The air flow of our Air Casters during operation is so low you can hold a match next to the caster and it won't blow out.

"It requires a tremendous air supply..."

Air Casters can move 300,000 lbs. with less than 150 SCFM at 35 PSI.

- Quality wear-resistant urethane diaphragm
- 360° Omnidirectional movement
- Serviced without removing the load
- Reduced point loading, with a greater surface area and protecting floors

"It won't work on our floor..."

Our Air Casters are designed and rated to work on most standard industrial floors, even steel, epoxy and concrete floors of varying quality.

"It's difficult to control..."

Air Casters create easy omnidirectional movement, and we offer a verity of options to assist in operator control.

Over 50 years of Air Caster technology

The most flexible, cost-effective, and safe form of heavy load movement technology empowering operators around the world.



Interactive PDF

AF010 Overview Steel Air Skids



Air Skid systems allow for the safe, nearly frictionless movement of large loads or machinery. Air Skids come in a variety of sizes, and are durable and lightweight - built for years of trouble-free operation. Easily move heavy loads by utilizing air caster technology to move 1,000 lbs. with approximately 1 lbs. of force.

- 6-Kit Capacities up to 315,000 lbs.
- 360° Omnidirectional movement
- Superior efficiency compared to wheels
- Designed to work on most industrial floors

Features & Benefits



Quality Materials & Superior Design

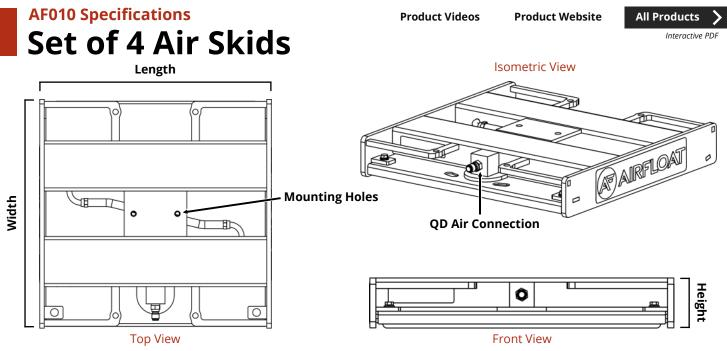
Airfloat Air Casters utilize a 100% urethane diaphragm design with superior wear resistance and rolled edges to prevent tearing or rollunder.

Slide-Out Air Casters

Air Skids feature a slide-out air caster tray design that allow skids to be serviced without removing the load. This makes the maintenance and replacing of air casters simple with minimal downtime.

Versatile

The hand controller can be easily carried during operation and gives flexibility with six independent flow controls.



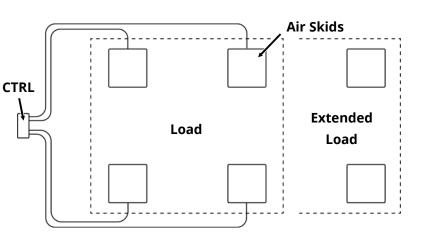
Set of 4 Air Skid Specifications

Model No.	Capacity	Caster	Air Flow	Skid Size	Height	Weight
AF010	Total (4x Skid)	Diameter	Avg (4x Skid)		Deflated ¹	1x Skid
AF01012-4	12,000lb	12″	44 SCFM	13.25" x 13.25"	3″	26lb
	5,443kg	^{305mm}	1,246L/m	337mm x 337mm	^{76mm}	12kg
AF01017-4	25,000lb	1 7″	64 SCFM	18.5" x 18.25"	3″	44Ib
	11,339kg	^{432mm}	1,812L/m	470mm x 464mm	^{76mm}	20kg
AF01020-4	33,000 lb 15,969kg	20'' ^{508mm}	72 SCFM 2,039L/m	21.5" x 21.25" 546mm x 540mm	3″ 76mm	58lb ^{26kg}
AF01024-4	50,000lb	24″	88 SCFM	25.75" x 25.25"	3.5″	98lb
	22,680kg	610mm	2,492L/m	654mm x 641mm	^{89mm}	^{45kg}
AF01030-4	85,000lb	30″	112 SCFM	31.75" x 31.5"	3.5″	138lb
	38,555kg	^{762mm}	3,172L/m	806mm x 800mm	^{89mm}	_{63kg}
AF01036-4	125,000lb	36"	140 SCFM	37.75" x 37.5"	4"	235lb
	56,699kg	914mm	3,965L/m	959mm x 952mm	102mm	^{107kg}
AF01048-4	210,000lb	48"	188 SCFM	50" x 49.5"	5″	430lb
	95,254kg	1,219mm	5,324L/m	1,270mm x 1,257mm	127mm	195kg

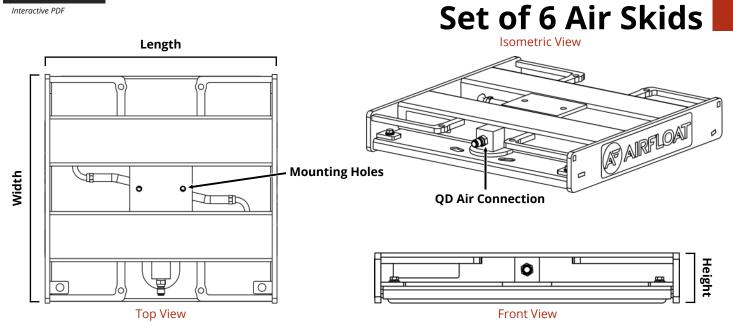
1. Inflated height adds approximately .25"(6mm) - 1.88"(48mm).

Set of 4	Air Skids Inc	ludes
Included	Quantity	Part No.
Air Skid	4x	AF010XXX-1
4 Port Air Skid Controller	1x	AF5016
Deadman Pendant	1x	AF5018
32ft Single Hose (12" – 30" Skid)	4x	AF5105
32ft Single Hose (36" – 48" Skid)	4x	AF5106
Spare Air Caster	1x	H-00XX
Controller Bracket	Optional	AF5019

Typical Skid Arrangement Beneath Load







Set of 6 Air Skid Specifications

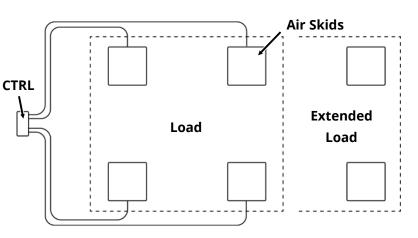
Model No.	Capacity	Caster	Air Flow	Skid Size	Height	Weight
AF010	Total (6x Skid)	Diameter	Avg (6x Skid)		Deflated ¹	1x Skid
AF01012-6	18,000 Ib	12″	66 SCFM	13.25" x 13.25"	3″	26lb
	8,164kg	^{305mm}	1,869L/m	337mm x 337mm	^{76mm}	^{12kg}
AF01017-6	37,500 lb	1 7″	96 SCFM	18.5" x 18.25"	3″	44 Ib
	17,010kg	432mm	2,719L/m	470mm x 464mm	76mm	20kg
AF01020-6	49,500 Ib	20''	108 SCFM	21.5" x 21.25"	3″	58lb
	22,453kg	508mm	3,059L/m	546mm x 540mm	76mm	^{26kg}
AF01024-6	75,000 lb	24″	132 SCFM	25.75" x 25.25"	3.5″	98lb
	34,019kg	610mm	3,738L/m	654mm x 641mm	^{89mm}	45kg
AF01030-6	127,500lb	30″	168 SCFM	31.75" x 31.5"	3.5″	138lb
	57,833kg	^{762mm}	4,758L/m	806mm x 800mm	^{89mm}	_{63kg}
AF01036-6	187,500lb	36"	210 SCFM	37.75" x 37.5"	4"	235lb
	85,049kg	914mm	5,947L/m	959mm x 952mm	102mm	^{107kg}
AF01048-6	315,000lb	48"	282 SCFM	50" x 49.5"	5″	430 Ib
	142,882kg	1,219mm	7,986L/m	1,270mm x 1,257mm	127mm	195kg

1. Inflated height adds approximately .25"(6mm) - 1.88"(48mm).

Set of 6	Air Skids Inc	ludes
Included	Quantity	Part No.
Air Skid	6x	AF010XXX-1
6 Port Air Skid Controller	1x	AF5017
Deadman Pendant	1x	AF5018
32ft Single Hose (12" – 30" Skid)	6x	AF5105
32ft Single Hose (36" – 48" Skid)	6x	AF5106
Spare Air Caster	1x	H-00XX
Controller Bracket	Optional	AF5019

Typical Skid Arrangement Beneath Load

AF010 Specifications



Product Videos

Product Website

All Products

Interactive PDI

AF011 Overview Air Skid Rigging Kit



The Air Skid Rigging Kit is designed for riggers looking for safe, omnidirectional movement for heavy loads that can be moved to and from job sites. Available in four variety sizes, the kit contains everything needed to operate an Air Skid set including spare parts in a steel lock box for years of trouble-free storage and operation.

- Capacities up to 75,000 lbs.
- Protects Air Skids while in storage
- Easy on floors unlike steel rollers
- Includes spare parts, hoses, a hand controller and more

Features & Benefits



Complete Package

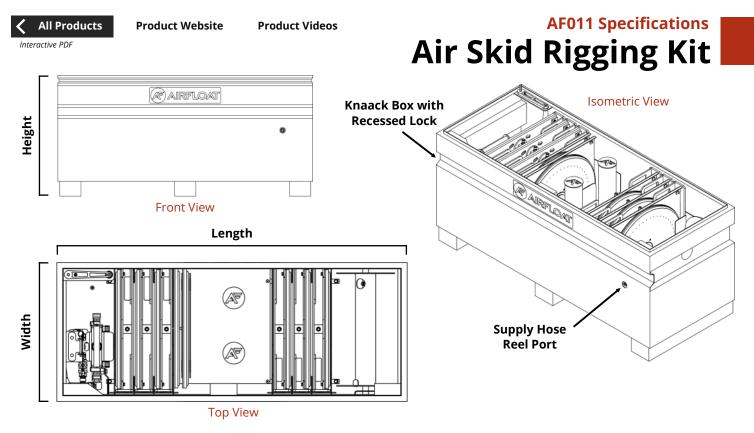
Contains (6) Air Skids, (2) Replacement Air Casters, (1) Hand Controller, (6) 32' Outlet Hoses, (1) 85' Integrated Supply Hose, and (1) Deadman Pendant.

Secure Housing

Portable Knaack Box and 3-point latch with a recessed lock, reinforced housing, stronger hinges for protection against pry-ins, and weather resistance.

Competitive

The Rigging Kit is designed to compete with rigging systems and solutions that are far less flexible, including cranes and rollers.



Air Skid Rigging Kit Specifications

Model No.	Capacity	Caster	Air Flow	Skid Size	Kit Weight	Box Size
AF011	Total	Diameter	Avg 6x skids	L×W	Total	L x W x H
AF01112-6	18,000 lb	12″	66 SCFM	13.25" x 13.25"	580lb	60" x 24" x 28.25"
	8,164kg	^{305mm}	1,869L/m	337mm x 337mm	263kg	1,524mm x 610mm x 716mm
AF01117-6	37,500 lb	1 7″	96 SCFM	18.5" x 18.25"	710 Ib	60" x 24" x 28.25"
	17,010kg	^{432mm}	2,719L/m	470mm x 464mm	322kg	1,524mm x 610mm x 716mm
AF01120-6	49,500 lb	20"	108 SCFM	21.5" x 21.25"	800lb	60" x 24" x 28.25"
	22,453kg	^{508mm}	3,059L/m	546mm x 540mm	363kg	1,524mm x 610mm x 716mm
AF01124-6	75,000 lb	24″	132 SCFM	25.75" x 25.25"	1,350lb	66" x 30" x 36"
	34,019kg	610mm	3,738L/m	654mm x 641mm	^{612kg}	1,524mm x 610mm x 716mm

Include	d with Riggir	ng Kit
Included	Quantity	Part No.
Air Skid	6x	AF010XXX-1
Spare Air Bearing	2x	H-00XX
6 Port Air Skid Controller	1x	AF5017
Deadman Pendant	1x	AF50181
32ft Single Hose	6x	AF5105
85ft Supply Hose	1x	AHA0083

AF060 Overview Lift Glide Air Skids

Product Videos

Product Website



Interactive PDF



Lift Glide Air Skids are designed to be retrofitted to existing wheeled units, allowing you to utilize existing equipment and switch to air caster technology when the load becomes too heavy to push. Compression springs keep the Lift Glide Air Skids retracted off the floor, and when engaged, the air skid extends down to lift the wheels off the floor and float the unit.

- Capable of loads up to 125,000 lbs.
- 360° Omnidirectional movement
- Easy to attach to existing tooling
- Switch to Lift Glides when the load becomes to heavy to push

Applications



Aerospace Assembly

The manufacturing process of aircraft has changed enormously in recent years. Aircrafts today are built on moving assembly lines, and the most efficient way to meet their goals is to use air caster technology.

Easily Attachable

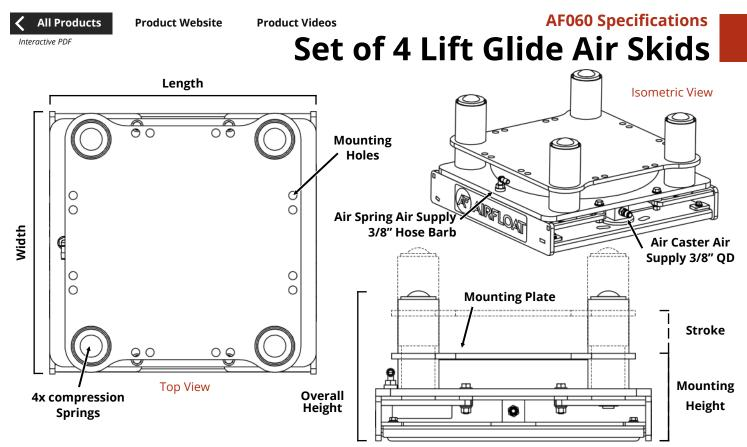
The Lift Glide Air Skids can easily be attached to existing wheeled units or designed into new equipment.

Omnidirectional Movement

Air casters allow for 360° movement of heavy loads, making our systems the most versatile and flexible alternatives to traditional wheeled solutions.

Flexible

Keep the full advantages of wheeled movement for going long distances moving unloaded, or moving over sub-par floor conditions.



Front View

Set of 4 Lift Glide Air Skids Specifications

Model No. AF060	Capacity Total (4x Skid)	Caster Diameter	Air Flow Avg (4x Skid)	Stroke	Mounting Height Deflated ¹	Skid Size L x W x Overall Height
AF06012-4	10,000lb	12″	44 SCFM	2.88"	5.75″	15.38" x 14.3" x 9.94"
	4,536kg	^{305mm}	1,246L/m	^{73mm}	^{146mm}	^{391mm x 363mm x 252mm}
AF06017-4	18,000 Ib	1 7″	64 SCFM	2.88"	5.88″	18.5" x 18.3" x 10.06"
	8,165kg	^{432mm}	1,812L/m	^{73mm}	149mm	470mm x 465mm x 256mm
AF06020-4	32,000 Ib	20″	72 SCFM	2.88″	6″	21.5" x 21.3" x 12.06"
	14,515kg	^{508mm}	2,039L/m	^{73mm}	152mm	546mm x 541mm x 306mm
AF06024-4	48,000 lb	24″	88 SCFM	2.88″	7.13″	25.75" x 25.3" x 15.06"
	21,772kg	610mm	2,492L/m	^{73mm}	^{181mm}	654mm x 643mm x 383mm
AF06030-4	85,000 lb	30″	112 SCFM	2.88"	8.63"	31.75" x 31.5" x 15.5"
	38,555kg	^{762mm}	3,172L/m	^{73mm}	219mm	806mm x 800mm x 394mm
AF06036-4	125,000lb	36″	140 SCFM	2.88"	9.13"	37.75" x 37.5" x 15.9"
	56,700kg	914mm	3,965L/m	^{73mm}	^{232mm}	959mm x 953mm x 404mm

1. The height to the mounting plate. Inflated height adds approximately .25"(6mm) - 1.31"(33mm).

Set of 4 Lift Glic	le Air Skids li	ncludes	
Included	Quantity	Part No.	
Lift Glide Skid	4x	AF060XX-1	
4 Port Lift Glide Control Box	1x	AF5014	Mounting
100ft 3/8" Single Hose and Clamps	1x	AHBK0006	Height
Deadman Pendant	Optional	AF5015	Install with 1/2" Minimum
			Clearance with Floor Finished Floor

Visit us online at www.alignprod.com

AF040 Overview Aluminum Air Planks

Product Videos

Product Website



Interactive PDF



Air Plank systems allow for the safe, nearly frictionless movement of large loads or machinery. Aluminum Air Planks are available in capacities up to 75,000 lbs. per set of two planks, and are available in lengths up to 144 inches. Manufactured from extruded aluminum, these planks are durable, lightweight and built for years of trouble-free operation.

- Capacities up to 75,000 lbs. per set of two
- Slide-out trays for easy maintenance
- Made from lightweight aluminum
- Portable and easy to lift by hand
- Easily add more planks for higher weight

Features & Benefits



Slide-Out Air Trays

Aluminum Planks feature a slide-out air caster tray design that allow planks to be serviced without removing the load. This the maintenance and replacing of air casters simple with minimal downtime.



High Capacity

Aluminum Plank has a max capacity of up to 75,000 lbs. per set of two, making high capacity moves easy to accomplish as approximately 1 lbs. of force pushes 1,000 lbs. of weight.



Lightweight Aluminum

Made from extruded aluminum, these planks can be easily lifted by two people. Aluminum Air Planks are a more portable, lightweight solution to heavy duty casters and rollers.



Interactive PDF

Steel Air Planks



Air Plank systems allow for the safe, nearly frictionless movement of large loads or machinery. Steel Air Planks are available in capacities up to 204,000 lbs. per set of two planks, and are available in lengths up to 180 inches. Manufactured from structural steel, these planks are durable, heavy-duty and built for years of trouble-free operation.

- Capacities up to 204,000 lbs. per set of two
- Slide-out trays for easy maintenance
- Made from heavy-duty steel
- Transportable with forklift pockets
- Easily add more planks for higher weight

Features & Benefits



Slide-Out Trays

Steel Planks feature a slide-out air caster tray design that allow planks to be serviced without removing the load. This makes the maintenance and replacing of air casters simple with minimal downtime.

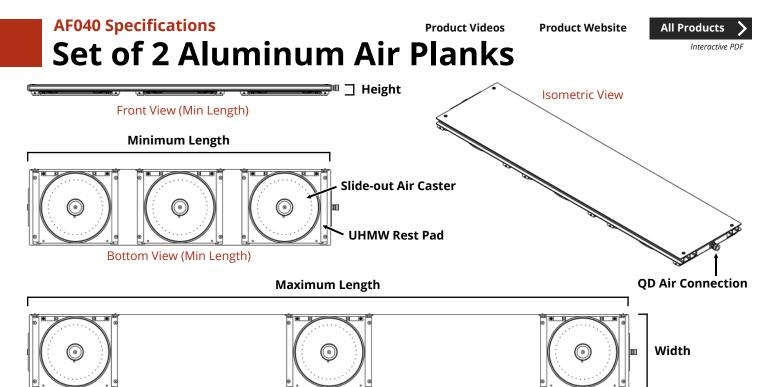


High Capacity

Aluminum Plank has a max capacity of up to 204,000 lbs. per set of two, making high capacity moves easy to accomplish as approx. 1 lbs. of force pushes 1,000 lbs. of weight.



Optional Guide Wheel Steel Air Planks feature a retractable guide wheel, which reduces drifting of the load on sloping floor surface and makes maneuvering large loads easier.



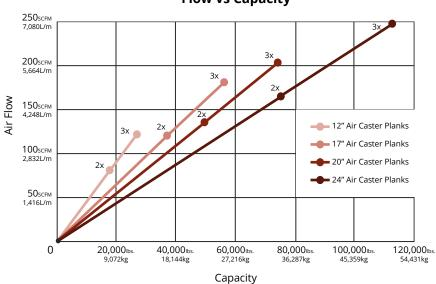
Bottom View (Max Length)

Set of 2 Aluminum Air Planks Specifications

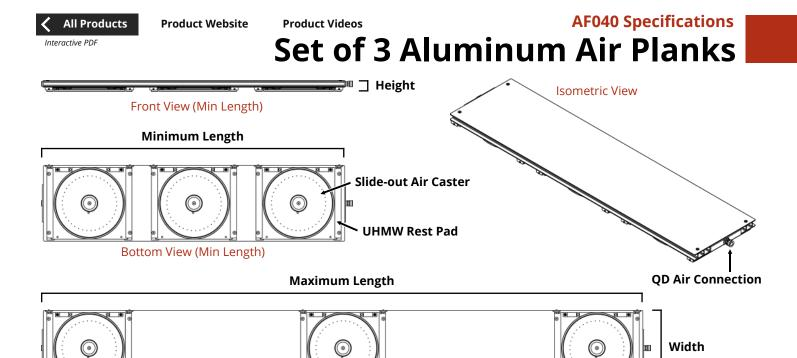
Model No.	Capacity	Caster	Air Flow	Length	Width	Height	Weight
AF040	Total (2x Plank)	Diameter	Avg (2x Plank)	Min - Max ¹		Deflated ²	Min - Max (1x Plank)
AF04012-2XXX	18,000 lb	12″	66 SCFM	60" - 144"	1 3″	2.5″	60lb - 100lb
	8,165kg	^{305mm}	1,869L/m	1,524mm - 3,658mm	^{330mm}	^{64mm}	27kg - 45kg
AF04017-2XXX	37,500 lb	1 7″	96 SCFM	60" - 144"	18″	2.5″	80lb - 120lb
	17,010kg	432mm	2,719L/m	1,524mm - 3,658mm	457mm	^{64mm}	36kg - 55kg
AF04020-2XXX	49,500 lb	20"	108 SCFM	72" - 144"	21"	2.5″	90lb - 150lb
	22,453kg	^{508mm}	3,059L/m	1,829mm - 3,658mm	533mm	^{64mm}	41kg - 68kg
AF04024-2XXX	75,000 lb	24″	164 SCFM	84" - 144"	24.75″	2.5″	130lb - 200lb
	34,019kg	610mm	4,644L/m	2,134mm - 3,658mm	629mm	^{64mm}	59kg - 91kg

1. Standard lengths available in 6" increments. 2. Inflated height adds approximately .25"(6mm) - 1.31"(33mm).

Set of 2 Aluminum Air Planks Includes								
Included	Quantity	Part No.						
Air Planks	2x	AF040XX-1XXX						
4 Port Air Skid Controller	1x	AF5016						
Deadman Pendant	1x	AF5018						
32ft Single Hose	2x	AF5109						
Storage Pallet	Optional	AF5020						
Strap Handles	Optional	AF5021						
Loading Ramps	Optional	AF5022-XX						



Flow vs Capacity

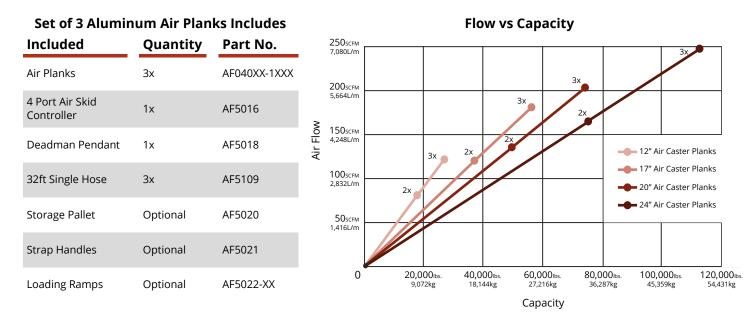


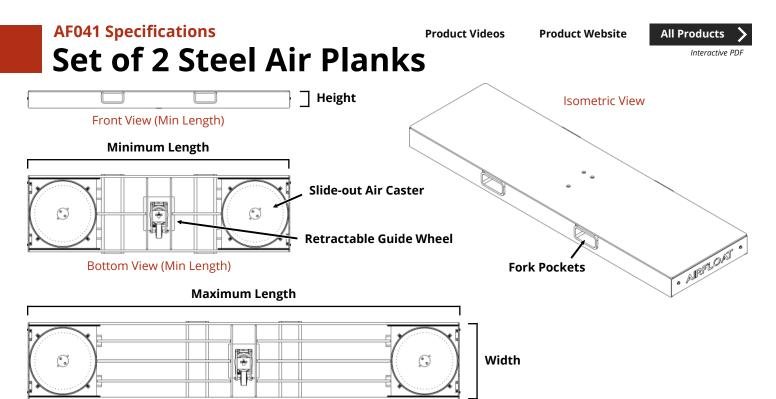
Bottom View (Max Length)

Set of 3 Aluminum Air Planks Specifications

Model No. AF040	Capacity Total (3x Plank)	Caster Diameter	Air Flow Avg (3x Plank)	Length Min - Max ¹	Width	Height	Weight Min - Max (1x Plank)
AF04012-3XXX	27,000 lb	12″	99 SCFM	60" - 144"	13″	2.5″	60lb - 100lb
	12,247kg	^{305mm}	2,804L/m	1,524mm - 3,658mm	330mm	^{64mm}	27kg - 45kg
AF04017-3XXX	56,000 lb	1 7″	144 SCFM	60" - 144"	18″	2.5″	80lb - 120lb
	25,401kg	432mm	4,078L/m	1,524mm - 3,658mm	457mm	^{64mm}	36kg - 55kg
AF04020-3XXX	74,000 lb	20″	162 SCFM	72" - 144"	21″	2.5″	90lb - 150lb
	33,566kg	^{508mm}	4,588L/m	1,829mm - 3,658mm	533mm	^{64mm}	41kg - 68kg
AF04024-3XXX	112,500 lb	24″	246 SCFM	84" - 144"	24.75″	2.5″	130lb - 200lb
	51,029kg	610mm	6,967L/m	2,134mm - 3,658mm	629mm	^{64mm}	59kg - 91kg

1. Standard lengths available in 6" increments. 2. Inflated height adds approximately .25"(6mm) - 1.31"(33mm).





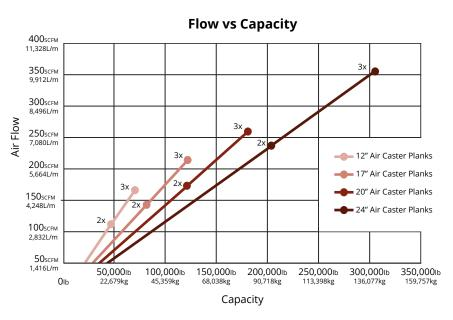
Bottom View (Max Length)

Set of 2 Steel Air Planks Specifications

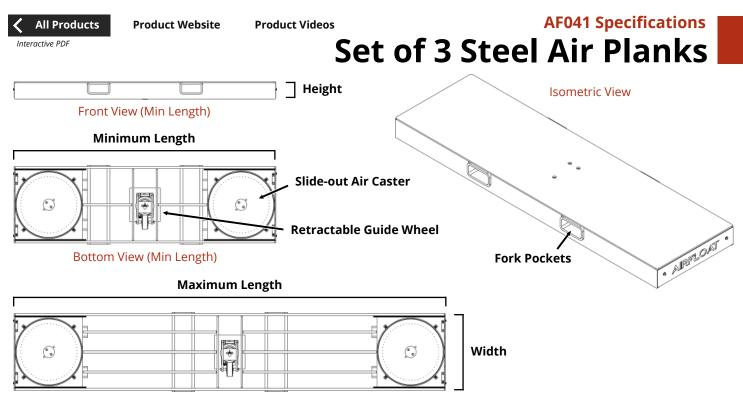
Model No.	Capacity	Caster	Air Flow	Length	Width	Height	Weight
AF041	Total (2x Plank)	Diameter	Avg (2x Plank)	Min - Max ¹		Deflated ²	Min - Max (1x Plank)
AF04124-2XXX	47,000 lb	24″	110 SCFM	96" - 156"	27″	6″	1,500 lb - 2,500lb
	21,364kg	610mm	3,115L/m	2,438mm - 3,962mm	686mm	152mm	_{680kg} - 1,134kg
AF04130-2XXX	81,500 lb	30″	142 SCFM	108" - 156"	33″	6"	1,750 lb - 3,000 lb
	36,968kg	762mm	4,021L/m	2,743mm - 3,962mm	^{838mm}	152mm	^{794kg} - 1,361kg
AF04136-2XXX	121,000lb	36″	172 SCFM	120" - 168"	39"	6″	2,000lb - 3,500lb
	^{54,885kg}	914mm	4,871L/m	3,048mm - 4,267mm	991mm	152mm	907kg - 1,588kg
AF04148-2XXX	204,000 lb	48"	236 SCFM	144" - 180"	51"	6.5″	3,000 lb - 5,000 lb
	92,533kg	1,219mm	6,683L/m	3,658mm - 4,572mm	1,295mm	159mm	1,361kg - 2,268kg

1. Standard lengths available in 6" increments. 2. Inflated height adds approximately .25"(6mm) - 1.88"(48mm).

Set of 2 Steel Air Planks Includes							
Included	Quantity	Part No.					
Air Planks	2x	AF041XX-1XXX					
Steel Air Plank Controller - 2	1x	AF5025					
Deadman Pendant	1x	AF5026					
32ft Single Hose 1/4″	2x	AF5109					
32ft Single Hose 3/4"	2x	AF5106					
Loading Ramps	Optional	AF5023-XX					



Email us at sales@alignprod.com or Call 1.800.888.0018 for a Quote



Bottom View (Max Length)

Set of 3 Steel Air Planks Specifications

Model No. AF041	Capacity Total (3x Plank)	Caster Diameter	Air Flow Avg (3x Plank)	Length Min - Max ¹	Width	Height	Weight Min - Max (1x Plank)
AF04124-3XXX	70,500 lb	24″	165 SCFM	96" - 156"	27″	6″	1,500 lb - 2,500lb
	32,045kg	610mm	4,673L/m	2,438mm - 3,962mm	686mm	152mm	680kg - 1,134kg
AF04130-3XXX	122,250lb	30″	213 SCFM	108" - 156"	33″	6″	1,750lb - 3,000lb
	55,568kg	762mm	6,032L/m	2,743mm - 3,962mm	^{838mm}	152mm	794kg - 1,361kg
AF04136-3XXX	181,500lb	36″	258 SCFM	120" - 168"	39"	6"	2,000lb - 3,500lb
	_{82,500kg}	914mm	7,307L/m	3,048mm - 4,267mm	991mm	152mm	907kg - 1,588kg
AF04148-3XXX	306,000 lb	48"	354 SCFM	144" - 180"	51"	6.5"	3,000 lb - 5,000 lb
	139,091kg	1,219mm	10,025L/m	3,658mm - 4,572mm	1,295mm	159mm	1,361kg - 2,268kg

1. Standard lengths available in 6" increments. 2. Inflated height adds approximately .25"(6mm) - 1.88"(48mm).

Set of 3 Steel Air Planks Includes Included Quantity Part No. Air Planks AF041XX-1XXX Зx Steel Air Plank 1x AF5027 Controller - 3 Air Flow Deadman Pendant 1x AF5028 32ft Single Hose AF5109 Зx 1/4" 32ft Single Hose Зx AF5106 3/4" Loading Ramps Optional AF5023-XX

Flow vs Capacity 400_{SCFM} 11,328L/m 3> 350scfm 9.912L/m 300scfm 8,496L/m 3x 250scem 7,080L/m Зx 12" Air Caster Planks 200_{SCFM} 5,664L/m 17" Air Caster Planks 3x 20" Air Caster Planks 150scfm 4.248L/m 24" Air Caster Planks 2> 100_{SCFM} 2,832L/m 50_{SCFM} 1,416L/m

150,000lb

68,038kg

200,000lb

90,718kg

Capacity

250,000lb

113,398kg

300,000lb

136,077kg

0lb

50,000lb

22,679kg

100,000lb

45,359kg

350,000lb

159,757kg

AF020 Overview Utility Platform

Product Website



Interactive PDF



Airfloat Utility Platforms allow an operator to efficiently move pallets or any large heavy load up to 12,000 lbs with ease. Utility Platforms also feature a optional retractable guide wheel, which makes maneuvering large loads easier. As with all of our product lines, our Utility Platforms are designed and made in America with full steel construction.


- Capacities up to 12,000 lbs.
- Down heights as low as 3"
- Range of lengths from 30" to 120"
- Slide-out trays for easy maintenance
- Optional retractable guide wheel

Features & Benefits



Guide Wheel

Our Utility Platforms feature a retractable guide wheel, which reduces drifting of the load on sloping floor surface and makes maneuvering large loads easier.



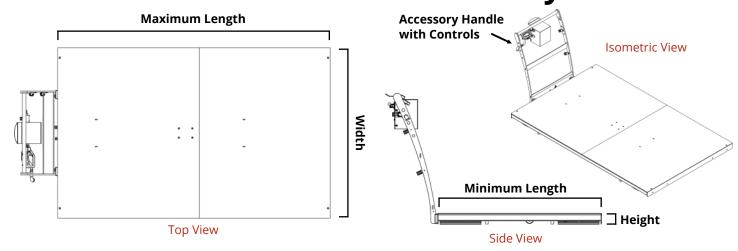
Slide-Out Trays

Utility Platforms feature a slide-out air caster tray design that allow the platform to be serviced without removing the load. This makes the maintenance and replacing of air casters simple with minimal downtime.



Interactive PDF

AF020 Specifications Utility Platform

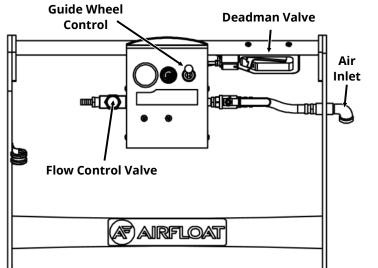


Utility Platform Specifications

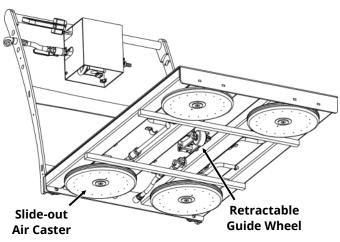
Model No.	Capacity	Length	Width	Height	Caster	Air Flow
AF020	_{Total}	Min - Max ¹		Deflated ²	Diameter	Average
AF020-30XXX	8,000 lb	30" - 60"	30″	3″	12″	44 SCFM
	3,629kg	762mm - 1,524mm	^{762mm}	^{76mm}	^{305mm}	1,246L/m
AF020-36XXX	8,000 lb	36" - 72"	36″	3"	12″	44 SCFM
	3,629kg	914mm - 1,829mm	^{914mm}	76mm	305mm	1,246L/m
AF020-42XXX	12,000lb	42" - 84"	42″	3″	17″	64 SCFM
	5,443kg	1067mm - 2,134mm	1,068mm	76mm	432mm	1,812L/m
AF020-48XXX	12,000lb	48" - 96"	48"	3″	17″	64 SCFM
	5,443kg	1,219mm - 2,438mm	1,219mm	76mm	432mm	1,812L/m
AF020-60XXX	12,000lb	60" - 120"	60''	3″	17″	64 SCFM
	5,443kg	1,524mm - 3,048mm	1,524mm	76mm	432mm	1,812L/m

1. Standard lengths available in 6" increments. 2. Inflated height adds approximately .25"(6mm) - 1"(25mm).

Utility Platform Accessory Handle



Utility Platform Bottom View



AF03X Overview Air Caster Platform

Product Videos



Interactive PDF



Air Caster Platforms allow an operator to efficiently move pallets or any heavy or difficult to handle load up to 120,000 lbs. with ease. Using Air Caster technology, Air Platforms provide near friction-free movement in any direction, giving them an advantage over wheeled carts and forklifts for moving pallets and heavy loads. Pair with Pneumatic Tugger for fully air powered single man movement.

- Capacities up to 120,000 lbs.
- Down heights as low as 5"
- Range of lengths from 48" to 210"
- Slide-out trays for easy maintenance
- Optional retractable guide wheel

Features & Benefits



Slide-Out Air Casters

Platforms feature a slide-out air caster tray design that allow the platform to be serviced without removing the load. This makes the maintenance and replacing of air casters simple with minimal downtime.

Optional Auxiliary Lift

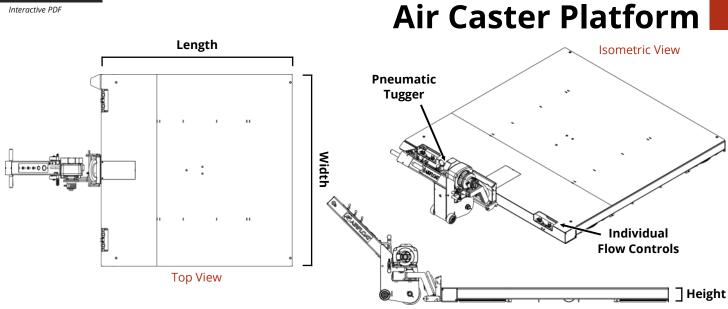
The Air Caster Platform can be kitted with an optional auxiliary lift, granting operators the ability to lift and transport pallets without needing a overhead cranes.

Optional Guide Wheel

Air Caster Platforms feature a retractable guide wheel, which reduces drifting of the load on sloping floor surface and makes maneuvering large loads easier.



Interactive PDF



Side View

AF03X Specifications

Air Caster Platform Specifications

Model No.	Capacity	Width	Length	Height	Caster	Air Flow
AF03X	_{Total}	Min - Max ¹	Min - Max ¹	Deflated ²	Diameter	Average
AF030-XXXXXX	22,000lb	48" - 84"	48" - 144"	5″	1 7″	48 SCFM
	_{9,979kg}	1,219mm - 2,134mm	1,219mm - 3,658mm	127mm	432mm	1,359L/m
AF031-XXXXXX	45,000lb	60" - 96"	60" - 144"	5″	24″	66 SCFM
	20,412kg	1,524mm - 2,438mm	1,524mm - 3,658mm	127mm	610mm	1,869L/m
AF032-XXXXXX	80,000lb	76" - 108"	76" - 156"	7"	30″	85 SCFM
	36,287kg	1,930mm - 2,743mm	1,930mm - 3,962mm	178mm	^{762mm}	2,407L/m
AF033-XXXXXX	120,000lb	86" - 132"	86" - 210"	7″	36″	100 SCFM
	54,431kg	2,184mm - 3,353mm	2,184mm - 5,334mm	178mm	914mm	2,832L/m

1. Standard lengths available in 6" increments. 2. Inflated height adds approximately .25"(6mm) - 1.38"(35mm).

Optional Pneumatic Tugger Air Caster Platform Bottom View (see next page for details) Variable Speed Control **Deadman Switch Guide Wheel** Control Air Inlet **Hitch Bracket** Slide-out Retractable **Air Caster Guide Wheel** I(@ **Drive Wheel**

AF050 Overview

Product Videos

Product Website

All Products

Interactive PD

Pneumatic Power Tugger



Working in conjunction with Air Caster Platforms, Power Tuggers enable one person to easily and precisely move unrestrained loads up to 300,000 lbs. Utilizing the same cushion of plant-supplied air as your Air Caster Platform, the Pneumatic Power Tugger delivers 180° of steering motion.

- Built-in transport wheels for moving the tugger with the air supply turned off
- Twist grip controls and a "deadman" on/off control for maximum safety
- Optional grooved drive wheel for increase traction

Use with Air Caster Platform



Mounting Bracket

The Pneumatic Power Tugger features a mounting bracket that allows for quick attachment to Air Caster Platforms or existing equipment.

High Capacities

Since the Pneumatic Power Tuggers have a capacity of up to 300,000 lbs., our platforms can be moved with ease by a single operator.

Guide Wheel Control

The Tuggers control interface is designed to work with the optional guide wheel built in to platforms. The guide wheel adds traction and control on sloped surfaces.

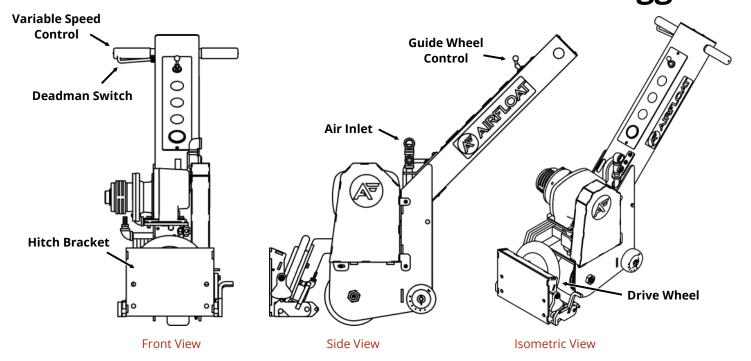


Product Videos

AF050 Specifications

Pneumatic Powered Tugger

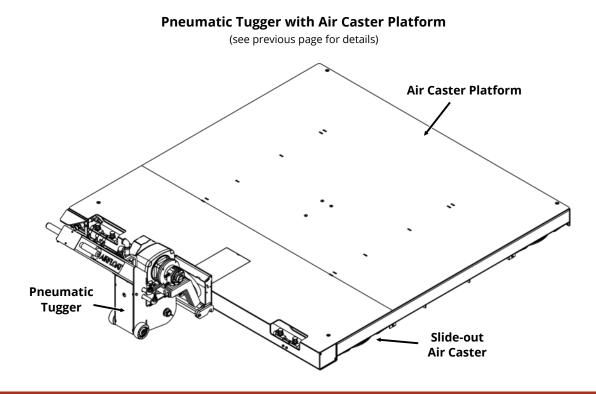
Interactive PDF



Pneumatic Powered Tugger Specifications

Model No.	Capacity	Drawbar Force	Speed	Steering	Air Flow	Weight
AF050	Total ¹	Total ²	Max		Avg	
AF050-0650	100,000 Ib 22,680kg	650lb 2,891N	58fpm ^{18mpm}	180°	67 SCFM 2,266L/m	170lbs ^{77kg}
AF050-1700	300,000 Ib 136,078kg	1,700lb 7,562N	45fpm ^{14mpm}	180°	120 SCFM 2,832L/m	378 lbs ^{171kg}

1. With air caster supported loads. 2. Performance based on operation on dry, level floor. For oily or sloping floor, more tractive effort may be required.



All Products

Interactive PDI

AF07X Overview Air Caster Transporter



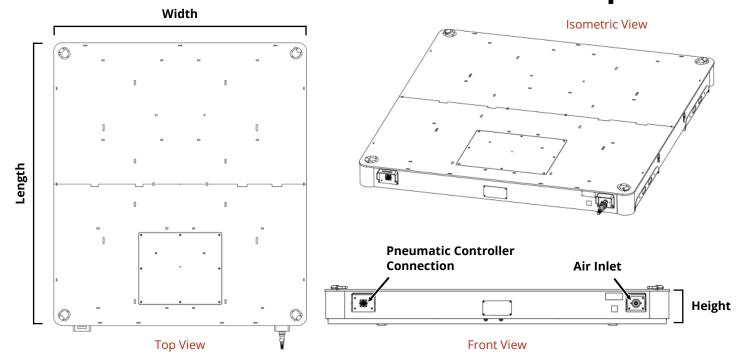
Air Caster Transporters were designed to deliver a flexible solution for moving heavy loads. We understand the importance of streamlined machinery transport that is safe and affordable. Our transporters offer omnidirectional movement of the load, making our solution easily maneuverable around your facility.

- Capacities up to 200,000 lbs.
- Down heights as low as 10"
- Range of lengths from 96" to 196"
- Slide-out trays for easy maintenance
- Internal drive system with quad drive option



Email us at sales@alignprod.com or Call 1.800.888.0018 for a Quote

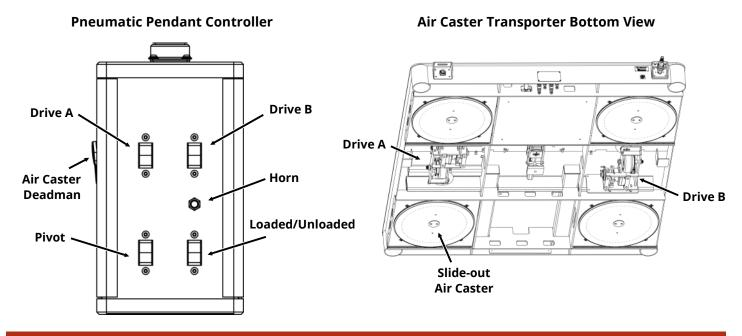
Air Caster Transporter



Air Caster Transporter Specifications

Model No.	Capacity	Transporter Size		Height	Caster	Air Flow
AF07X	Total	Width (Min - Max ¹)	Length (Min - Max ¹)	Deflated ²	Diameter	Average
AF070-XXXXXX	45,000 lb	96" - 144"	96" - 196"	10"	24''	66 SCFM
	20,412kg	2,438mm - 3,658mm	2,438mm - 4,978mm	254mm	610mm	1,869L/m
AF071-XXXXXX	80,000 lb	96" - 144"	96" - 196"	10″	30″	85 SCFM
	36,287kg	2,438mm - 3,658mm	2,438mm - 4,978mm	254mm	^{762mm}	2,407L/m
AF072-XXXXXX	120,000 lb	120" - 196"	144" - 196"	10″	36″	100 SCFM
	54,431kg	3,048mm - 4,978mm	3,658mm - 4,978mm	254mm	^{914mm}	1,2832L/m
AF073-XXXXXX	200,000lb	144" - 196"	144" - 196"	10″	48"	140 SCFM
	90,718kg	3,658mm - 4,978mm	3,658mm - 4,978mm	254mm	1,219mm	3,965L/m

1. Standard lengths available in 6" increments. 2. Inflated height adds approximately .25"(6mm) - 1.88"(48mm).



AF081 / AF084 Overview

Product Videos

Product Website

All Products Air Platform Roll Transporter with Cradle



Air Platform with Roll Cradle and Roll Lift allows you to move difficult paper and material rolls effortlessly. Air Casters provide omnidirectional and nearly friction-free movement for maximum flexibility even in tight spaces. Easily maintain the equipment with slide-out air caster trays that can be serviced without removing the load.

- Adjustable chocks for different size rolls
- Roll diameters up to 110"
- Slide-out trays for easy maintenance
- **Optional retractable guide wheel**

Available Models



Air Platform with Roll Cradle

Air Platform with Roll Cradle features a capacity up to 12,000 lbs., Air Platform with Roll Lift features a capacity up to 6,000 lbs., low down height of 3" and adjustable chocks that can handle up to 80" or 110" diameter rolls with extended handle.



Air Platform with Cradle & Lift

36" of stroke and an adjustable chock that can handle up to 80" diameter rolls.



AF082 / AF083 Overview

Cradle Roll Transporter



Fixed and adjustable fork style roll transporters allow for rolls to be lifted right off the floor without needing forklifts or overhead cranes. Featuring up to 2" of stroke and omni-directional nearly friction-free movement with air casters. Easily maintain the equipment with slide-out air caster trays that can be serviced without removing the load.

- Range of units for different size rolls
- Roll diameters up to 96"
- Easily lift rolls right from the floor
- Slide-out trays for easy maintenance
- Optional retractable guide wheel

Available Models



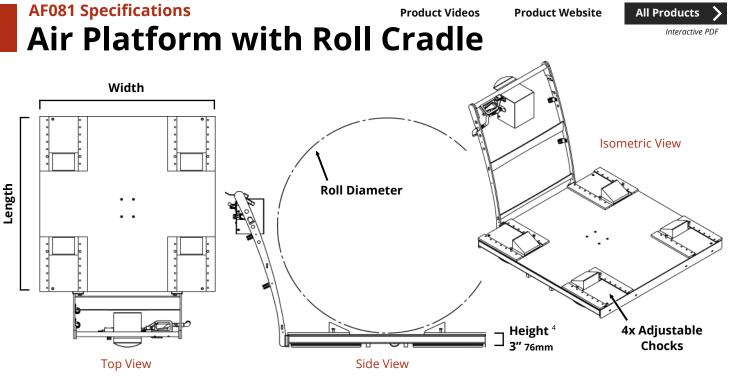
Fixed Roll Transporter

Fixed fork style roll transporter allows for roll sizes up to 96". The Cradle Roll Transporter features the ability to lift a roll right from the floor with no forklifts or overhead cranes, as well as omnidirectional movement.



Adjustable Roll Transporter

Adjustable fork style roll transporter allows for a range of roll sizes up to 96". Features include an adjustable width up to 20", ability to lift the roll right from the floor, and omnidirectional movement.



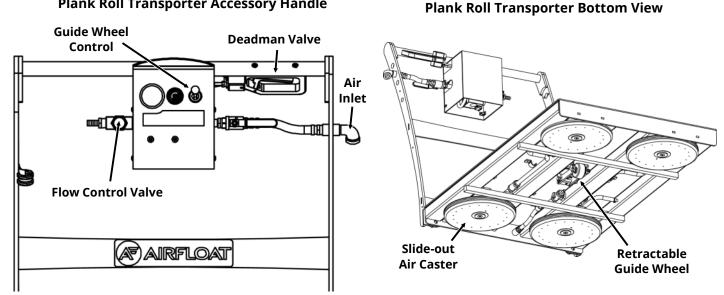
Air Platform with Roll Cradle Specifications

Model No.	Capacity	Roll Size			Pla	tform Size	Caster	Air Flow
AF081	Total	Max Dia.	Ext. Dia. ¹	Length ²	Width	Length (Min - Max ³)	Diameter	Average
AF081-30XXX	8,000 lb	58"	82″	42''	30″	30" - 60"	12″	44 SCFM
	3,628kg	1,473mm	2,083mm	1,067mm	^{762mm}	762mm - 1,524mm	305mm	1,246L/m
AF081-36XXX	8,000 lb	70''	94"	48"	36″	36" - 72"	12″	44 SCFM
	3,628kg	1,778mm	2,388mm	1,219mm	^{914mm}	914mm - 1,829mm	^{305mm}	1,246L/m
AF081-42XXX	12,000 lb	84"	108″	54″	42″	42" - 84"	1 7''	64 SCFM
	5,443kg	2,134mm	2,743mm	1,372mm	1,068mm	1067mm - 2,134mm	432mm	1,812L/m
AF081-48XXX	12,000 lb	100"	124″	60''	48"	48" - 96"	1 7″	64 SCFM
	5,443kg	2,540mm	3,150mm	1,524mm	1,219mm	1,219mm - 2,438mm	432mm	1,812L/m
AF081-60XXX	12,000lb	162"	186″	72''	60"	60" - 120"	17″	64 SCFM
	5,443kg	4,115mm	4,724mm	1,829mm	1,524mm	1,524mm - 3,048mm	432mm	1,812L/m

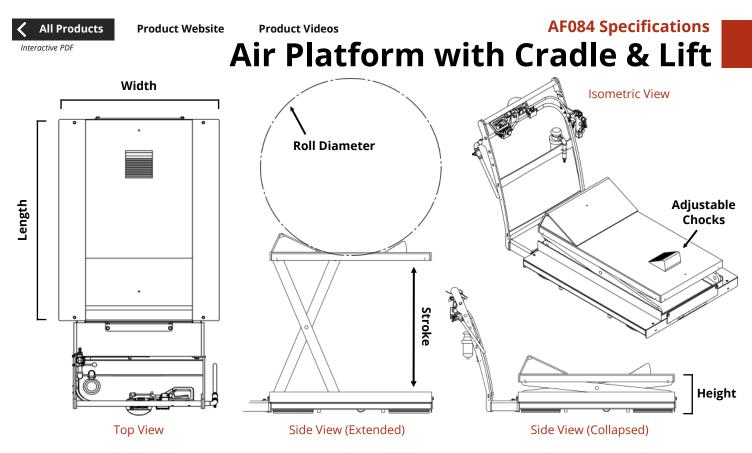
1. Extended handle allows for larger roll diameters. 2. Load may overhang, assuming roll does not deflect. 3. Standard lengths available in 6" increments.

4. Inflated height adds approximately .25"(6mm) - 1"(25mm).





Email us at sales@alignprod.com or Call 1.800.888.0018 for a Quote



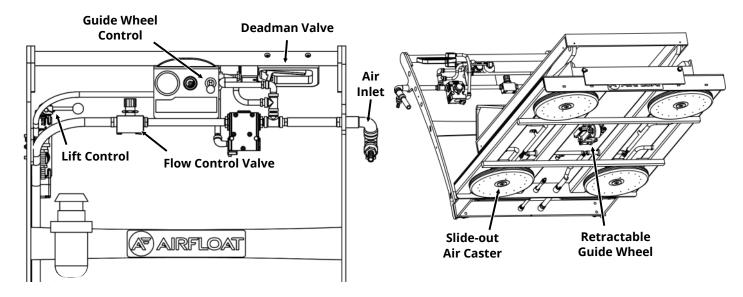
Air Platform with Cradle & Lift Specifications

Model No.	Capacity	Roll Size		Stroke	Platform Size ²	Caster	Air Flow
AF08X	Total	Max Dia.	Length ¹		LxWxH	Diameter	Average
AF084-3648	2,000 lb	80"	48"	36″	48" x 36" x 11.56"	12″	60 SCFM
	^{907kg}	2,032mm	1,219mm	^{914mm}	1,219mm x 914mm x 294mm	^{305mm}	1,699L/m
AF085-4848	6,000lb	80"	60"	36″	48" x 48" x 11.56"	17″	80 SCFM
	2,721kg	2,032mm	2,524mm	914mm	1,219mm x 1,219mm x 294mm	432mm	2,266L/m

1. Load may overhang, assuming roll does not deflect. 2. Inflated height adds approximately .25"(6mm) - 1"(25mm).

Coil Roll Transporter Accessory Handle

Coil Roll Transporter Bottom View



<complex-block> AF082 Specifications Product Weiter <

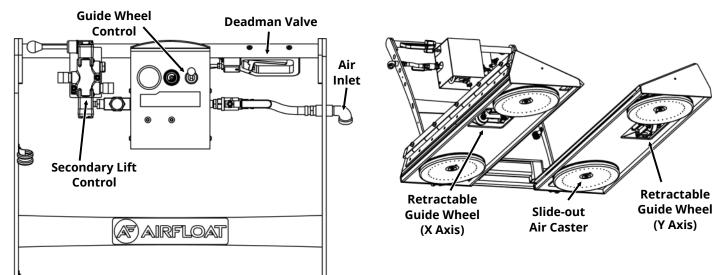
Fixed Cradle Roll Transporter Specifications

Model No.	Capacity	Roll Size		Platform Size		Stroke	Caster	Air Flow
AF082	Total	Diameter	Length ¹	Length	Width		Diameter	Average
AF082-3642	5,000 lb	36″	42″	36″	40"	1″	10"	48 SCFM
	2,268kg	^{914mm}	1,066mm	^{914mm}	1,016mm	25mm	254mm	1,359L/m
AF082-4854	5,000 lb	48"	54"	48"	46"	1″	12″	54 SCFM
	2,268kg	1,219mm	1,372mm	1,219mm	1,168mm	25mm	304mm	1,529L/m
AF082-6054	5,000lb	60"	54″	48"	48"	1.5″	12″	54 SCFM
	2,268kg	1,524mm	1,372mm	1,219mm	1,219mm	^{38mm}	304mm	1,529L/m
AF082-7272	5,000lb	72''	72''	60"	54″	1.5″	14″	62 SCFM
	2,268kg	1,829mm	1,829mm	1,524mm	1,372mm	^{38mm}	356mm	1,756L/m
AF082-8472	5,000 lb	84"	72''	60"	58"	2″	14″	62 SCFM
	2,268kg	2,134mm	1,829mm	1,524mm	1,473mm	51mm	356mm	1,756L/m
AF082-9696	5,000 lb	96"	96"	72''	60"	2″	14″	62 SCFM
	2,268kg	2,438mm	2,438mm	1,829mm	1,524mm	51mm	356mm	1,756L/m

1. Load may overhang, assuming roll does not deflect. 2. Inflated height adds approximately .25"(6mm) - 1"(25mm).

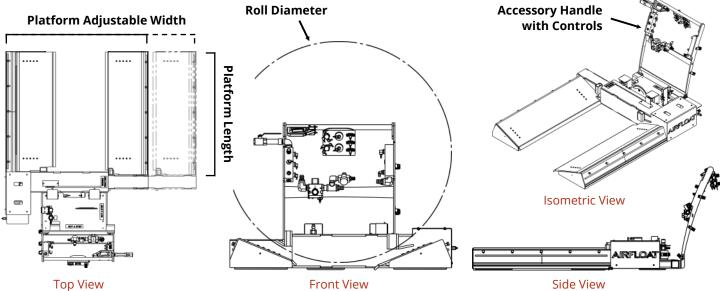








Adjustable Cradle Roll Transporter



Front View

Side View

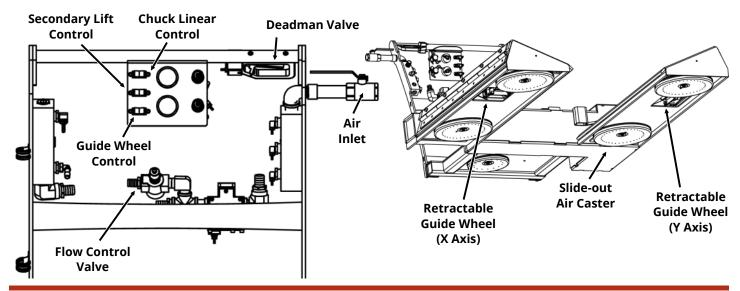
Adjustable Cradle Roll Transporter Specifications

Model No.	Capacity	Roll Siz	e	Platform Size		m Size Stroke		Air Flow
AF083	Total	Diameter	Length ¹	Length	Width		Diameter	Average
AF083-3642	5,000 lb	24" - 36"	42″	36″	40"	1″	10"	80 SCFM
	2,268kg	610mm - 914mm	1,066mm	^{914mm}	1,016mm	25mm	254mm	2,266L/m
AF083-4854	5,000 lb	36" - 48"	54"	48"	46"	1″	12″	100 SCFM
	2,268kg	914mm - 1,219mm	1,372mm	1,219mm	1,168mm	25mm	^{304mm}	2,832L/m
AF083-6054	5,000lb	48" - 60"	54"	48"	48"	1.5″	12″	100 SCFM
	2,268kg	1,219mm - 1,524mm	1,372mm	1,219mm	1,219mm	^{38mm}	^{304mm}	2,832L/m
AF083-7272	5,000lb	60" - 72"	72''	60"	54"	1.5″	14"	120 SCFM
	2,268kg	1,524mm - 1,829mm	1,829mm	1,524mm	1,372mm	^{38mm}	356mm	3,398L/m
AF083-8472	5,000lb	72" - 84"	72''	60"	58"	2″	14″	120 SCFM
	2,268kg	1,829mm - 2,134mm	1,829mm	1,524mm	1,473mm	51mm	356mm	3,398L/m
AF083-9696	5,000lb	84" - 96"	96"	72''	60"	2″	14"	120 SCFM
	2,268kg	2,134mm - 2,438mm	2,438mm	1,829mm	1,524mm	51mm	356mm	3,398L/m

1. Load may overhang, assuming roll does not deflect. 2. Inflated height adds approximately .25"(6mm) - 1"(25mm).

Adjustable Roll Transporter Accessory Handle

Adjustable Roll Transporter Bottom View



APS030 Overview

Product Videos

Product Website

All Products

Interactive PDF

Battery Powered Tugger



Move up to 120,000 lbs. using a single operator with The Ox Power Tugger. The Power Tugger enables a single operator to move and position heavy weight pallets and loads on wheels, and can comfortably move up to 120 feet-per-minute. Designed to lift the front end of non-motorized trailers or pallets, distributing the load to the wheels on the trailer.

- Capacities up to 120,000 lbs.
- Low hitch point of 6"
- Charge with 120v wall outlet
- On board battery recharge system
- Optional 125,000 lbs. Tugger Cart

Available Models



30,000 lbs. Capacity APS030-1200 features a hitch point capacity of 6,750 lbs, 45 minute battery life, 5,500 ft-lbs. of torque, and movement speeds of 120 fpm.



120,000 lbs. Capacity

APS030-2200 features a hitch point capacity of 12,000 lbs, with a 105 minute battery life, 23,500 ft-lbs. of torque, and movement speeds of 100 fpm.



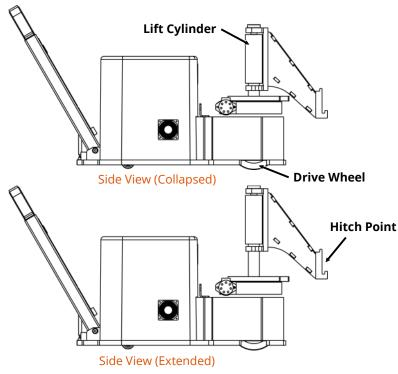
Custom Cart

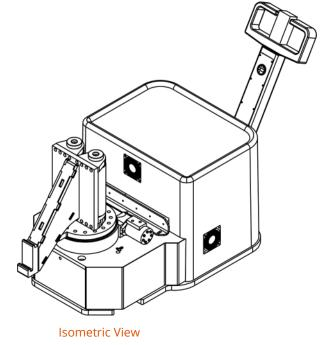
We offer custom designed carts that work in tandem with our Battery Powered Tuggers, allowing for our Tuggers to be used for a wide variety of solutions. All Products

Interactive PDF

APS030 Specifications

Battery Powered Tugger





Battery Powered Tugger

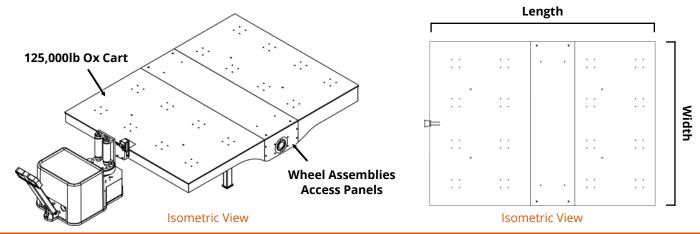
Model No. Capacity		Drawbar Force	Hite	ch Point	Range	Speed
APS030	Total ¹	Total	Stroke	Capacity	Distance ²	Max
APS030-1200	30,000 lb	1,686lb	6″	6,750 Ib	6,500ft	120fpm
	13,500kg	^{7500N}	150mm	3,000kg	_{2,000m}	^{37mpm}
APS030-2200	120,000lb	7,193lb	6"	12,000lb	9,600ft	100fpm
	55,000kg	32,000N	150mm	5,500kg	_{2,900m}	^{30mpm}

1. Based on proper load positioning, quality floor surface, and 92A durometer wheels. 2. Battery capacity is an estimation based upon a full charge, under full load, with continuous operation in a linear path.

Optional Ox Tugger Cart

Model No.	Capacity	-	um Cart Size x Capacity¹	Bed Height	Wheel Size	Wheel Tread
APS031	Total	Width	Length		Diameter	
APS031	125,000lb 56,699kg	96" 2,438mm	126″ 3,200mm	18.44″ ^{468mm}	12″ 305mm	Polyurethane 90A Durometer

1. Custom sizes based on load available. Sizes smaller then minimum are available with lower capacities.



Product Videos

Product Website

All Products

Interactive PDI

ROT Overview Ride-On Tugger



The Ride-On Tug is designed to distribute loads up to 132,500 lbs. to the wheels, allowing an operator to ride on board and confidently steer the load. Featuring a rechargeable battery and speeds up to 150 fpm, the Ride-On tug is ideal for moving loads around your facility in a quick, safe, and controllable manner.

- Move loads up to 132,500 lbs.
- Speeds up to 150 fpm
- On board battery recharge system
- Pin or hook hitch options available

Features & Benefits



Perfect With Pallet System

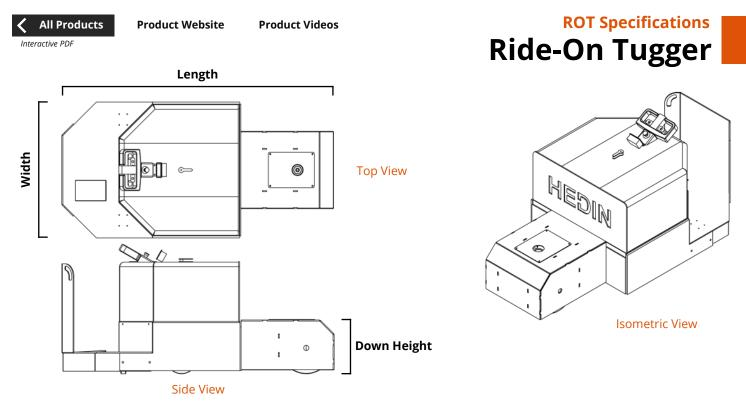
Tuggers are designed to interface best with our application designed steel pallets, making the movement of heavy palletized loads easy.

Optional Remote Control

Optional RF Remote Control empowers operators to control Tugger either on the platform or from a more safe distance.

Competitive

With load movement speed of up to 150 fpm the Ride-On Tugger offers fast & flexible movement for heavy and difficult to move equipment.



Ride-On Tugger Specifications

Model No.	Tow Capacity	Lifting Capacity	Stroke	Range	Speed	Tra	ansporte	er Size
ROT	Total ¹	Total ¹		Distance ²	Max	Length	Width	Down Height
ROT-20	44,000lb	33,100lb	5.87″	8,800ft	150fpm	104.33"	51.97"	14.76″
	20,000kg	15,000kg	150mm	2,700m	45mpm	2,650mm	1,320mm	^{375mm}
ROT-40	88,000lb	48,500 Ib	5.87"	8,800ft	100fpm	108.27"	62.6"	18.7″
	40,000kg	22,000kg	150mm	2,700m	^{30mpm}	2,750mm	1,590mm	^{475mm}
ROT-60	132,500lb	48,500lb	7.87″	6,600ft	85fpm	112.2"	62.6"	22.64"
	_{60,000kg}	22,000kg	^{200mm}	2,000m	^{26mpm}	2,850mm	1,590mm	^{575mm}

1. Based on centrally located load. 2. Battery capacity is an estimation based upon a full charge, under full load, with continuous operation in a linear path. Lithium Battery option available, extend run time by 2.5x. (plan for longer lead time)



Visit us online at www.alignprod.com



GT Tuggers give operators the ability to move materials around a plant via Remote Control, allowing for maximum control over the load. GT Tuggers can also be equipped with AGV guidance systems, enabling them to operate without the need for an operator to input movement. Our tuggers are built to lift up the front end of wheeled carts and trailers, distributing the heavy load evenly - making it effortless to move up to 220,000 lbs.

- Move loads up to 220,000 lbs.
- Speeds up to 150 fpm
- On board battery recharge system
- **Multiple control options like RF Controller** or Automated Guided Vehicle (AGV)

Features & Benefits



Multiple Control Options GT Tuggers are controlled by an RF controller, or can be programmed with optional AGV technology.



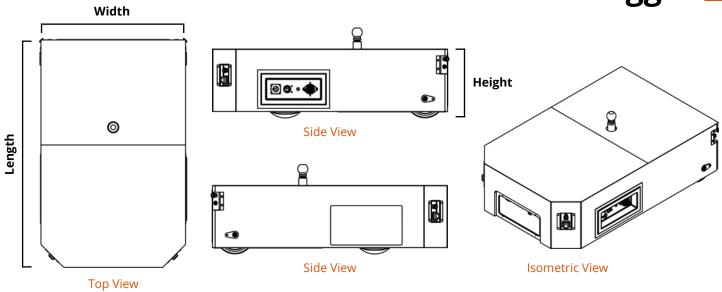
High Capacity GT Tuggers have capacities that can move loads up to 220,000 lbs., making even the heaviest moves possible.



Safety First

The operator is kept at a safe distance from the moving load, ensuring that there is no possibility of the operator being injured during load transport.

GTT Specifications GT Tugger



GT Tugger Specifications

Model No.	Tow Capacity	Lifting Capacity	Stroke	Range	Speed	Tra	nsporter	Size
GTT	Total ¹	Total ¹		Distance ²	Max	Length	Width	Height
GTT-30	66,000lb	33,000 lb	5.87″	13,100ft	150fpm	74.76"	47.24"	21.61"
	30,000kg	15,000kg	150mm	_{4,000m}	^{45mpm}	1,900mm	1,200mm	550mm
GTT-50	110,000lb	44,000 Ib	5.87"	13,100ft	100fpm	84.60"	53.11"	25.63"
	^{50,000kg}	20,000kg	150mm	_{4,000m}	^{30mpm}	2,150mm	1,350mm	650mm
GTT-100	220,000lb	66,000lb	7.87″	13,100ft	85fpm	98.39"	63"	29.5"
	100,000kg	30,000kg	^{200mm}	_{4,000m}	^{26mpm}	2,500mm	1,600mm	^{750mm}

1. Based on centrally located load. 2. Battery capacity is based upon full charge, under full load, with continuous operation in a linear path.



Product Videos

Product Website

All Products

Interactive PDF

HED060 Overview Coil Car with Spike



Coil Car with Spike offers an easy solution to the transportation of coils, with capacities up to 55,000 lbs. and custom larger options available. Ultimately eliminating the need for an overhead crane or railbased systems. As an all-electric battery powered unit, the Coil Car operates independently from the rest of your production line—allowing the operator to use it whenever and wherever necessary.

- Capacities up to 55,000 lbs.
- Speeds up to 150 fpm
- Coil Spike stroke up to 72"
- On board battery recharge system

Features & Benefits



The Coil Handling Solution

Coil Cars are designed to move and position heavy coils in warehouse and handle, RF remote controller, as a manufacturing operations, eliminating ride-along model or automated the need for invasive rail-based and overhead cranes systems.



Multiple Control Options

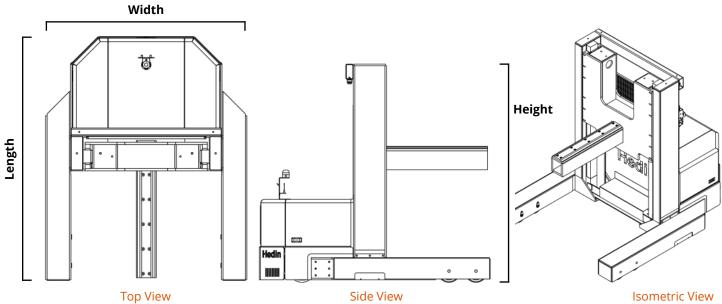
Coil Cars are available with a steering guided vehicle (AGV).



Adjustable Coil Height The adjustable stroke allows for variable height changes, giving operators the freedom to easily and efficiently position coils.



HED060 Specifications Coil Car with Spike



Side View

Isometric View

Coil Car with Spike Specifications

Model No.	Capacity	Stroke	Range	Speed	Transporter Size		Size
HED060	Total ¹		Distance ²	Max	Length	Width	Height
HED060-0006	13,000lb	64.96"	16,400ft	150fpm	110.24"	72.83″	100.39"
	_{6,000kg}	1,650mm	_{5,000m}	^{45mpm}	2,800mm	1,850mm	_{2,550mm}
HED060-0012	26,500 Ib	72.83"	13,100ft	150fpm	114.17"	86.61"	108.27"
	12,000kg	1,850mm	_{4,000m}	45mpm	2,900mm	2,200mm	_{2,750mm}
HED060-0055	55,000lb	39.37″	13,100ft	100fpm	122.05"	100.39"	114.17"
	25,000kg	1,000mm	_{4,000m}	^{30mpm}	3,100mm	2,550mm	2,900mm

1. Based on centrally located load. 2. Battery capacity is based upon full charge, under full load, with continuous operation in a linear path.



Coil Car with Cradle

All Products

Interactive PDI



Coil Car with Cradle offers an easy solution to the transportation of coils, with capacities up to 55,000 lbs. and custom larger options available. Ultimately eliminating the need for an overhead crane or railbased systems. As an all-electric battery powered unit, the Coil Car operates independently from the rest of your production line—allowing the operator to use it whenever and wherever necessary.

- Capacities up to 55,000 lbs.
- Speeds up to 150 fpm
- Coil Spike stroke up to 72"
- On board battery recharge system

Features & Benefits



Perfect Coil Handling Solution

Coil Cars are designed to move and position heavy coils in warehouse and manufacturing operations, eliminating the need for invasive rail-based and overhead cranes systems.

Multiple Control Options

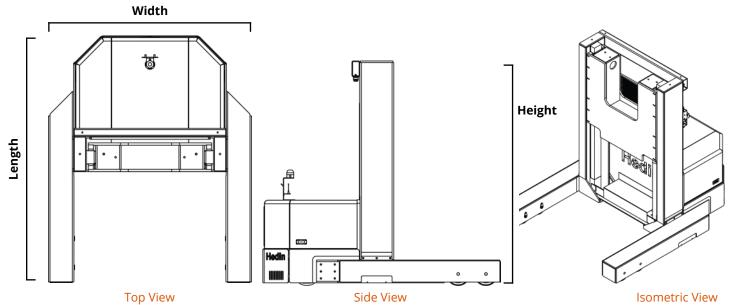
Coil Cars are available with a steering handle, RF remote controller, as a ride-along model or automated guided vehicle (AGV).

Adjustable Coil Height

The adjustable stroke allows for variable height changes, giving operators the freedom to easily and efficiently position coils.



HED050 Specifications Coil Car with Cradle



Coil Car with Cradle Specifications

Model No.	Capacity	Stroke	Range	Speed	Tr	Transporter Size			
HED050	Total ¹		Distance ²	Max	Length	Width	Height		
HED050-0006	13,000lb	64.96"	16,400ft	150fpm	110.24"	72.83″	100.39"		
	_{6,000kg}	1,650mm	_{5,000m}	^{45mpm}	2,800mm	1,850mm	_{2,550mm}		
HED050-0012	26,500lb	72.83"	13,100ft	150fpm	114.17"	86.61"	108.27"		
	12,000kg	1,850mm	_{4,000m}	^{45mpm}	2,900mm	2,200mm	2,750mm		
HED050-0025	55,000 lb	39.37″	13,100ft	100fpm	122.05"	100.39"	114.17"		
	25,000kg	1,000mm	_{4,000m}	^{30mpm}	3,100mm	2,550mm	_{2,900mm}		

1. Based on centrally located load. 2. Battery capacity is based upon full charge, under full load, with continuous operation in a linear path.



HED080 Overview Coil Tipper

Product Website



Interactive PDF



Coil Tippers are an all in one solution for the positioning of coils. We offer the ability to tilt 90° horizontally and vertically, and an added function of 180° rotation. With capacities up to 100,000 lbs., our Coil Car offers an easy solution to the transportation of coils, ultimately eliminating the need for an overhead crane or rail-based systems.

- Capacities up to 44,000 lbs.
- Optional 180° rotation
- 90° rotation times of 30 seconds
- All electric unit with no hydraulic mess

Features & Benefits



Positioning

Not only do our Coil Tippers offer 90° tilting of coils horizontally and vertically, but they can also turn coils by 180°. We've got all the positions covered.

Accessibility

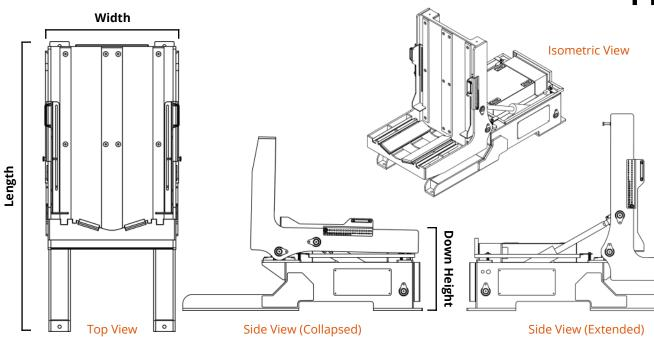
The Coil Tipper is designed to take up less space in your facility, all while maintaining ideal accessibility for coils to be picked up and transported by coil cars or cranes.

Compatible

The Coil Tipper can be directly used with our Coil Cars. Rotate and tilt the coils with the Coil Tipper, and pick them up with the Coil Car to complete your positioning needs.



HED080 Specifications Coil Tipper



Coil Car Tipper Specifications

Model No.	Capacity	Max Co	oil Size	e Unit Size			90° Tilt Time
HED080	Total ¹	Max Diameter	Max Depth	Length	Width	Down Height	
HED080-005	11,000 Ib 5,000kg	55.12" 1,400mm	23.62" 600mm	90.55" 2,300mm	39.37" 1,000mm	23.62" ^{600mm}	30 Seconds
HED080-010	22,000 lb 10,000kg	62.99" 1,600mm	31.49" ^{800mm}	98.43" 2,500mm	47.24″ 1,200mm	23.62" 600mm	30 Seconds

1. Based on centrally located load.



Pallet Transporter



Interactive PDF



The Pallet Transporter is the ideal solution for easily moving heavy loads on steel pallets, with capacity of up to 132,500 lbs. The Pallet Transporter is available with a number of options including safety scanners, enhanced batteries, and AGV drive systems.

- Capacities up to 132,500 lbs.
- Adjustable fork widths
- On board battery recharge system
- RF Controller standard with optional manual steering

Features & Benefits



Variable Solutions

Along with setting the load on top of the Pallet Transporter, operators can use the transporter's auxiliary lift with a pallet system featuring a center support or directly with the product.



Multiple Control Options

Pallet Transporters are available with a steering handle, RF remote controller, as a ride-along model or automated guided vehicle (AGV).

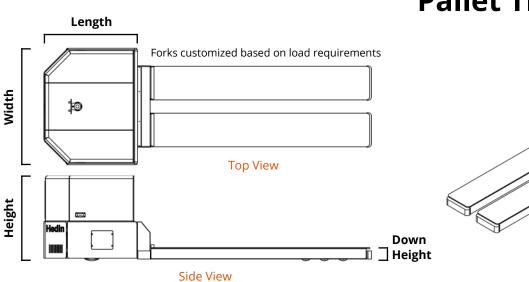


Optional Auxiliary Lift

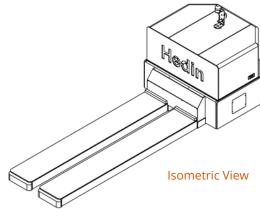
The Pallet Transporter can be kitted with an optional auxiliary lift, granting operators the ability to lift and transport pallets - removing the need for overhead cranes.

All Products

Interactive PDF




HED030 Specifications Pallet Transporter



Pallet Transporter Specifications

		- • -		_	Ту	Typical		
Model No.	Capacity	Range	Speed	Header Size			Down	
HED030	Total ¹	Distance ²	Max	Length	Width	Height	Stroke	Height
HED030-0012	26,500 lb	13,100ft	180fpm	49.21″	30.71″	43.31″	2.36"	7.09″
	12,000kg	_{4,000m}	^{55mpm}	1,250mm	^{780mm}	1,100mm	^{60mm}	180mm
HED030-0020	44,000lb	13,100ft	150fpm	49.21"	37.40"	43.31"	2.36"	8.66″
	20,000kg	_{4,000m}	45mpm	1,250mm	950mm	1,100mm	60mm	220mm
HED030-0030	66,000lb	13,100ft	100fpm	49.21"	41.34"	46.46"	3.15"	9.45"
	30,000kg	_{4,000m}	^{30mpm}	1,250mm	1,050mm	1,180mm	^{80mm}	240mm
HED030-0040	88,000lb	13,100ft	100fpm	49.21"	57.09	46.46"	3.15"	11.81"
	40,000kg	_{4,000m}	^{30mpm}	1,250mm	1,450mm	1,180mm	^{80mm}	^{300mm}
HED030-0060	132,500lb	9,850ft	100fpm	49.21"	57.09	46.46"	3.94″	13.78″
	^{60,000kg}	_{3,000m}	^{30mpm}	1,250mm	1,450mm	1,180mm	100mm	^{350mm}

1. Based on centrally located load. 2. Battery capacity is based upon full charge, under full load, with continuous operation in a linear path.



Customized Forks

Pallet Transporters are custom engineered to your capacity, size, and stroke requirements. No matter how big or small your request is, we're here to exceed your needs.

Adjustable Width

Our Pallet Transporter can feature adjustable width, giving operators the option to change the width between forks based on the size of the pallet.

Why Split Forks?

Split Forks allow the transporter to flex, keeping a lower down height and ensuring traction and stability while on uneven floors.

HED031 Overview Platform Transporter

Product Videos

Product Website



Interactive PDI



The Platform Transporter is the ideal solution for easily moving heavy loads on steel pallets, with capacity of up to 264,500 lbs. The platform Transporter is available with a number of options including safety scanners, enhanced batteries, and AGV drive systems.

- Capacities up to 132,500 lbs.
- Speed up to 150 fpm
- On board battery recharge system
- **RF controller standard with optional** manual steering



Features & Benefits



Variable Solutions

Along with setting the load on top of the Platform Transporter, operators can use the transporter's auxiliary lift with a pallet system or directly with the product.



Multiple Control Options

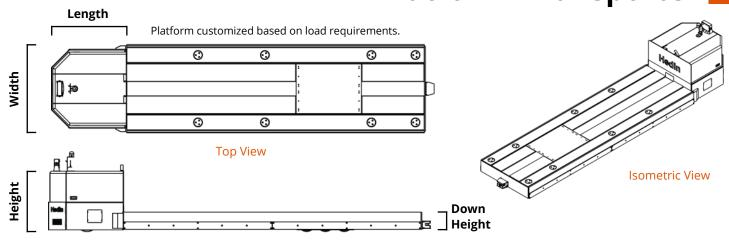
Platform Transporters are available with a steering handle, RF remote controller, as a ride-along model or automated guided vehicle (AGV).



Optional Auxiliary Lift

The Platform Transporter can be kitted with an optional auxiliary lift, granting operators the ability to lift and transport pallets - removing the need for overhead cranes.

HED031 Specifications Platform Transporter




Side View

Platform Transporter Specifications

							Ту	Typical	
Model No.	Capacity	Range	Speed	Header Size				Down	
HED031	Total ¹	Distance ²	Max	Length	Width	Height	Stroke	Height	
HED031-0020	44,000lb	16,400ft	150fpm	49.21"	50.39"	43.31"	3.11″	11″	
	20,000kg	_{5,000m}	45mpm	1,250mm	1,280mm	1,100mm	^{80mm}	280mm	
HED031-0030	66,000lb	14,750ft	100fpm	49.21"	61″	46.46"	3.94"	1 3″	
	30,000kg	_{4,500m}	^{30mpm}	1,250mm	1,550mm	1,180mm	100mm	330mm	
HED031-0040	88,000lb	13,100ft	100fpm	49.21"	61"	46.46"	3.94″	13″	
	40,000kg	_{4,000m}	^{30mpm}	1,250mm	1,550mm	1,180mm	100mm	^{330mm}	
HED031-0060	132,500lb	11,500ft	100fpm	49.21"	61"	46.46"	3.94″	14.96"	
	^{60,000kg}	_{3,500m}	^{30mpm}	1,250mm	1,550mm	1,180mm	100mm	^{380mm}	
HED031-0080	176,500lb	9,850ft	100fpm	61.02"	66.54"	51.18"	3.94″	1 8.9″	
	_{80,000kg}	_{3,000m}	^{30mpm}	1,550mm	1,690mm	1,300mm	100mm	^{480mm}	
HED031-0120	264,500lb	6,550ft	70fpm	61.02"	86.61"	51.18"	3.94″	13.78"	
	120,000kg	_{2,000m}	^{21mpm}	1,550mm	2,200mm	1,300mm	100mm	350mm	

1. Based on centrally located load. 2. Battery capacity is based upon full charge, under full load, with continuous operation in a linear path.



Customized Platform

Platform Transporters are custom engineered to your capacity, size, and stroke requirements. No matter how big or small your request is, we're here to exceed your needs.

Range of Bed Height

Our engineering team will work with you to find the best solution for your bed height requirements.

Customizable Pallets

The need for overhead cranes is eliminated with the use of the optional auxiliary lift, working in tandem with custom pallets made for your specific needs.

Product Videos

Product Website

All Products

Interactive PD

Mold & Die Transporter



The Mold & Die Transporter is designed to maximize safety and efficiency, creating the easiest way to transport and change dies. With capacities up to 200,000 lbs., the Mold & Die Transporter allows operators to move heavy dies via remote control from a safe distance - improving efficiency and reducing time lost between die changes.

- Capacities up to 200,000 lbs.
- Push/Pull mechanisms for die movements
- On board battery recharge system
- Improved efficiency when transporting and changing dies

Features & Benefits



Increased Efficiency In addition to increased safety, our Quick Mold Die Changers offer increased efficiency over traditional die movements involving overhead

cranes, fork trucks, and rail systems.



Multiple Control Options

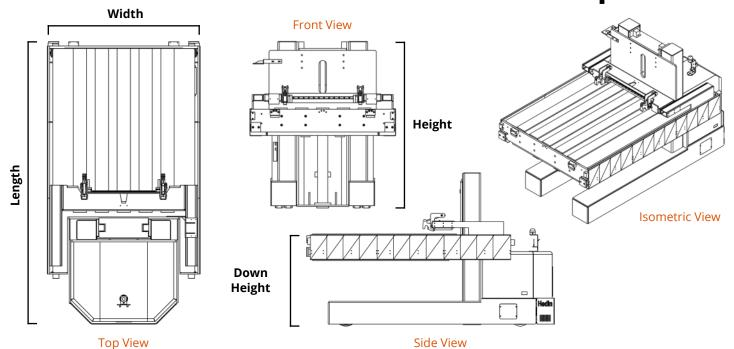
Quick-Change Mold and Die Transporters are available with a steering handle, RF remote controller, as a ride-along model or automated guided vehicle (AGV).



Adjustable Bed Height

The adjustable stroke allows for variable height changes, giving operators the freedom to easily and efficiently change the transporter bed height for a quick change over.

Mold & Die Transporter



Quick-Change Mold & Die Transporter Specifications

			_	_				Typical	
Model No.	Capacity	Range	Speed	eed Transporter Size			Down		
	Total ¹	Distance ²	Max	Length	Width	Height	Stroke	Height	
HED040-0006	13,000lb	13,100ft	150fpm	165.35"	90.55"	104.33″	41.73″	21.65"	
	_{6,000kg}	_{4,000m}	45mpm	4,200mm	2,300mm	2,650mm	1,060mm	550mm	
HED040-0012	26,500lb	13,100ft	100fpm	165.35"	90.55"	104.33"	41.73"	21.65"	
	12,000kg	_{4,000m}	^{30mpm}	_{4,200mm}	2,300mm	_{2,650mm}	1,060mm	550mm	
HED040-0020	44,000lb	9,800ft	100fpm	177.16"	98.43"	114 .17"	41.73"	21.65"	
	20,000kg	_{3,000m}	^{30mpm}	4,500mm	2,500mm	2,900mm	1,060mm	550mm	
HED040-0010	22,000lb	13,100ft	150fpm	141.73"	55.12"	82.68"	31.89"	21.65"	
	10,000kg	_{4,000m}	45mpm	3,600mm	1,400mm	2,100mm	810mm	550mm	

1. Based on centrally located load. 2. Battery capacity is based upon full charge, under full load, with continuous operation in a linear path.

Higher Capacity Custom Die Changers Available



HED010 / HED011 Overview Product Videos Product Website Flatbed Transporter Single-Drive



Designed to move loads up to 220,000 lbs. with a battery propelled drive unit, the Flatbed Transporter makes moving heavy loads on a facility floor easy. The Flatbed Transporter offers controls via radio controller or an optional automated guidance system.

- Capacities up to 220,00 lbs.
- Optional auxiliary lift
- Multiple control options
- On board battery recharge system

Features & Benefits



Range of Capacity Solutions Hedin USA Flatbed Transporters offer the capability to move loads with capacities ranging from a few thousand pounds to a few hundred thousand pounds.



Optional Auxiliary Lift

The Flatbed Transporter can be kitted with an optional auxiliary lift, granting operators the ability to lift and transport pallets - removing the need for overhead cranes.



All Products

Interactive PDF

Automated Guided Vehicle

Improve facility efficiency with the optional AGV package, allowing the Flatbed Transporter to navigate your facility without a rail system. (Available on Multi-Drive model)



HED020 / HED021 Overview **Flatbed Transporter Multi-Drive**



Mutli-Drive Flatbed Transporters makes moving heavy loads easy, with operating capacity up to 1,000,000lbs. The Flatbed Transporter multi-drive offers a zero-degree turn radius and is controllable via radio controller or an optional automated guidance system for precise automated movement. Our Multi-Drive Flatbed Transporters can also be configured to operate in tandem, enabling the movement of loads up to 2,000,000lbs.

- Capacities up to 1,000,000 lbs.
- **Optional Auxiliary Lift**
- **Onboard Recharging System**
- **Zero-Turn Drive System Optional**
- **Tandem Unit Operation Available**

Features & Benefits



Multi-directional Drives

Multi-directional drives enable the Flatbed Transporter to perform zero degree turn, crab steer, and other complex movements.



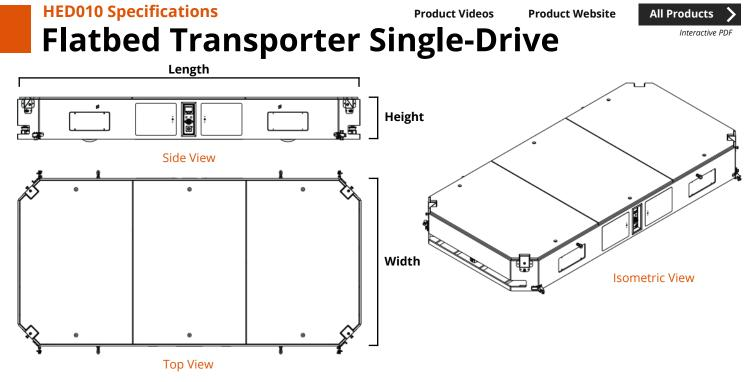
Optional Auxiliary Lift

The Flatbed Transporter can be kitted with an optional auxiliary lift, granting operators the ability to lift and transport pallets - removing the need for overhead cranes.



Tandem Operation

Multiple Flatbed Transporters can be connected for tandem operation, resulting in high powered, high capacity transportation.



Flatbed Transporter Single-Drive Specifications

Model No.	Capacity	Range	Speed	1	ransporter	Size ²
HED010	Total ¹	Distance ²	Max	Length	Width	Hight
HED010-0010	22,000lb	13,100ft	180fpm	98.43"	55.12"	19.69"
	10,000kg	_{4,000m}	^{55mpm}	2,500mm	1,400mm	^{500mm}
HED010-0020	44,000 lb	19,700ft	150fpm	118.11"	63"	22.83"
	20,000kg	_{6,000m}	^{45mpm}	3,000mm	1,600mm	^{580mm}
HED010-0030	66,000lb 30,000kg	19,700ft _{6,000m}	100fpm ^{30mpm}	137.80" 3,500mm	78.74" 2,000mm	25.59" 650mm
HED010-0040	88,000 Ib	13,100ft	100fpm	157.48"	78.74"	25.59"
	40,000kg	_{4,000m}	^{30mpm}	_{4,000mm}	2,000mm	650mm
HED010-0060	132,500lb	13,100ft	100fpm	157.48"	78.74"	25.59"
	60,000kg	_{4,000m}	^{30mpm}	_{4,000mm}	2,000mm	650mm
HED010-0080	176,500lb	9,850ft	85fpm	177.17"	90.55"	29.53"
	^{80,000kg}	_{3,000m}	^{26mpm}	4,500mm	2,300mm	^{750mm}
HED010-0100	220,500lb	9,850ft	85fpm	177.17"	90.55"	29.53"
	100,000kg	_{3,000m}	^{26mpm}	4,500mm	2,300mm	^{750mm}

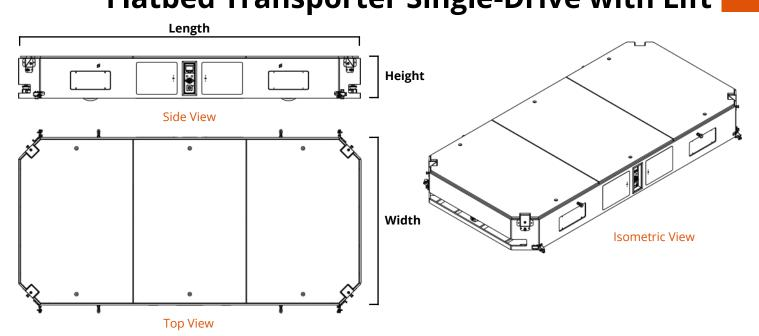
1. Based on centrally located load. 2. Battery capacity is based upon full charge, under full load, with continuous operation in a linear path.



Email us at sales@alignprod.com or Call 1.800.888.0018 for a Quote





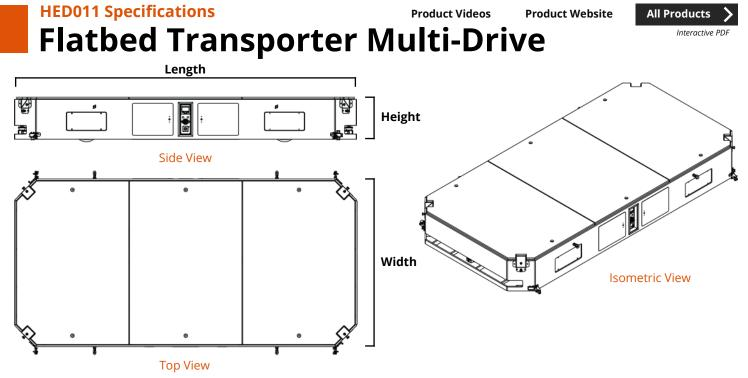


Flatbed Transporter Single-Drive with Lift Specifications

Model No.	Capacity	Stroke	Range	Speed	Transporter Size ²		Size ²
HED020	Total ¹		Distance ²	Max	Length	Width	Hight
HED020-0010	22,000lb	3.15″	13,100ft	180fpm	98.43"	55.12"	19.69"
	10,000kg	^{80mm}	_{5,000m}	^{55mpm}	2,500mm	1,400mm	^{500mm}
HED020-0020	44,000 Ib	3.15″	19,700ft	150fpm	118.11"	63"	22.83"
	20,000kg	^{80mm}	_{6,000m}	^{45mpm}	_{3,000mm}	1,600mm	^{580mm}
HED020-0030	66,000lb	3.94″	19,700ft	100fpm	137.80"	78.74"	25.59"
	30,000kg	100mm	_{6,000m}	^{30mpm}	_{3,500mm}	2,000mm	650mm
HED020-0040	88,000 Ib	3.94″	13,100ft	100fpm	157.48″	78.74"	25.59"
	40,000kg	^{100mm}	_{4,000m}	^{30mpm}	_{4,000mm}	2,000mm	650mm
HED020-0060	132,500lb	3.94″	13,100ft	100fpm	157.48″	78.74"	25.59"
	60,000kg	^{100mm}	_{4,000m}	^{30mpm}	_{4,000mm}	2,000mm	650mm
HED020-0080	176,500 Ib	5.91"	9,850ft	85fpm	177.17″	90.55"	29.53"
	^{80,000kg}	150mm	_{3,000m}	^{26mpm}	4,500mm	2,300mm	^{750mm}
HED020-0100	220,500lb	5.91"	9,850ft	85fpm	177.17″	90.55"	29.53"
	100,000kg	150mm	_{3,000m}	^{26mpm}	4,500mm	2,300mm	^{750mm}

1. Based on centrally located load. 2. Battery capacity is based upon full charge, under full load, with continuous operation in a linear path.





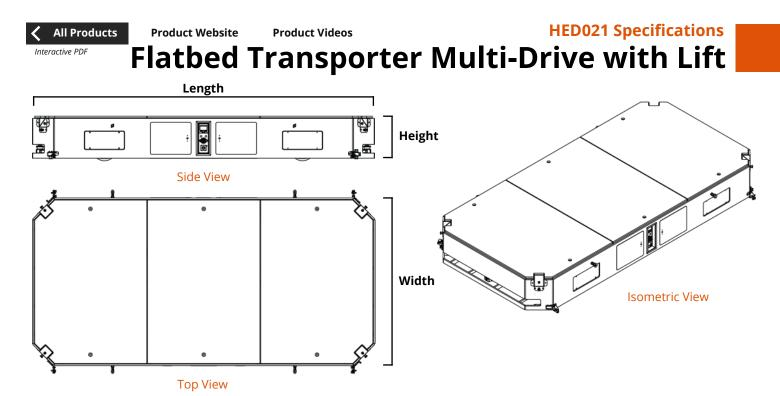
Flatbed Transporter Multi-Drive Specifications

Model No.	Capacity	oacity Range Speed Tra		ansporter	Size ²	
HED011	Total ¹	Distance ²	Max	Length	Width	Height
HED011-0010	22,000 Ib	13,100ft	180fpm	118.11"	70.87″	19.69"
	10,000kg	_{5,000m}	^{55mpm}	3,000mm	1,800mm	^{500mm}
HED011-0020	44,000 Ib	19,700ft	150fpm	137.80″	78.74"	22.83″
	20,000kg	_{6,000m}	45mpm	_{3,500mm}	2,000mm	^{580mm}
HED011-0040	88,000Ib	19,700ft	100fpm	177.17″	90.55"	25.59"
	40,000kg	_{6,000m}	^{30mpm}	4,500mm	2,300mm	^{650mm}
HED011-0060	132,500lb	16,400ft	150fpm	196.85"	90.55"	29.53"
	60,000kg	_{5,000m}	45mpm	_{5,000mm}	2,300mm	^{750mm}
HED011-0100	220,500lb	13,100ft	150fpm	196.85"	90.55"	29.53"
	100,000kg	_{4,000m}	45mpm	_{5,000mm}	2,300mm	^{750mm}
HED011-0250	551,000lb	9,850ft	100fpm	275.59"	114.17"	35.43″
	250,000kg	3,000m	^{30mpm}	7,000mm	2,900mm	^{900mm}
HED011-0450	992,000lb	9,850ft	70fpm	334.65"	208.66"	51.18"
	450,000kg	3,000m	21mpm	8,500mm	5,300mm	1,300mm

1. Based on centrally located load. 2. Battery capacity is based upon full charge, under full load, with continuous operation in a linear path.



Email us at sales@alignprod.com or Call 1.800.888.0018 for a Quote



Flatbed Transporter Multi-Drive with Lift Specifications

Model No.	Capacity	Stroke	Range	Speed	Tra	Transporter Size ²		
HED021	Total ¹		Distance ²	Max	Length	Width	Height	
HED021-0010	22,000lb	1.38″	13,100ft	180fpm	118.11"	70.87″	19.69"	
	10,000kg	^{35mm}	_{3,993m}	^{55mpm}	_{3,000mm}	1,800mm	^{500mm}	
HED021-0020	44,000 Ib	1.38″	19,700ft	150fpm	137.80"	78.74"	22.83"	
	20,000kg	^{35mm}	_{6,005m}	^{45mpm}	_{3,500mm}	2,000mm	^{580mm}	
HED021-0040	88,000lb	1.77"	19,700ft	100fpm	177.17"	90.55"	25.59"	
	40,000kg	^{45mm}	_{6,005} m	^{30mpm}	4,500mm	2,300mm	650mm	
HED021-0060	132,500lb	1.77"	16,400ft	150fpm	196.85"	90.55"	29.53"	
	60,000kg	^{45mm}	_{4,998m}	45mpm	_{5,000mm}	2,300mm	^{750mm}	
HED021-0100	220,500lb	1.58"	13,100ft	150fpm	196.85"	90.55"	29.53"	
	100,000kg	^{40mm}	_{3,993m}	45mpm	_{5,000mm}	2,300mm	^{750mm}	
HED021-0250	551,000lb	1.58"	9,850ft	100fpm	275.59"	114.17"	35.43"	
	^{250,000kg}	^{40mm}	_{3,002m}	^{30mpm}	7,000mm	2,900mm	^{900mm}	
HED021-0450	992,000lb	2.36"	9,850ft	70fpm	334.65"	208.66"	51.18"	
	450,000kg	^{60mm}	_{3,002m}	^{21mpm}	8,500mm	5,300mm	1,300mm	

1. Based on centrally located load. 2. Battery capacity is based upon full charge, under full load, with continuous operation in a linear path.



AX04X Overview Air Caster Turntable

Product Website



Interactive PDF



Air Caster Turntables are fitted with Airfloat air caster technology. Which creates a thin layer of air between the base and the top of the table, making the table nearly friction-free to move loads effortlessly. Quality materials matter, as reflected by our 100% urethane diaphragm design in our air casters for superior wear resistance.

- Low down height of 7"
- Lower cost option compared to mechanical systems
- Varying levels of control from manual push to turn-key robotics integration
- Custom tables for capacities up to 800,000 lbs. available

Case Study



Mining Truck Assembly

Caterpillar worked with Align Production Systems to remove bottlenecks from their Mining Truck assembly line using 200,000 lbs. flush-floor air caster turntables.

Seamless Integration

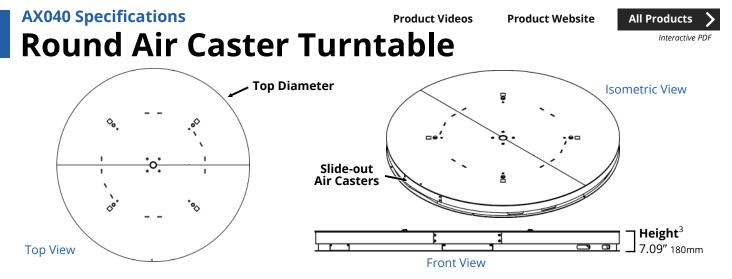
The pit-mounted air caster turntables works in conjunction with existing rail systems, moving Caterpillar from a single rail to a multi-rail system.

Productivity Increase

After implementing Air Caster Turntables, Caterpillar's assembly line had a substantial productivity increase.

Air Caster Turntable

	Options	Part No.	Description
	Electric Drive	AX5020-0020	AX series internal electric drive assembly.
	Pneumatic Drive	AX5020-0030	AX series pneumatic drive assembly / lubed motor.
	High Speed Electric Drive	AX5020-0040	AX series high speed internal electric drive assembly.
	High Speed Pneumatic Drive	AX5020-0050	AX series high speed pneumatic drive assembly / lubed motor.
	Internal 180° Bumper Stop	AX5030-0010	AX series turntable bumper stop assembly kit.
ns	Internal 180° Shock Stop	AX5030-0020	AX series turntable shock stop assembly kit.
Options	Internal 180° Shock Stop with Precision Locator	AX5030-0021	AX series turntable shock stop with prox. sensor assembly kit.
ō	Internal Shot Pin	AX5030-0030	AX series slide out shot pin assembly kit.
	Pneumatic Auto Shut-Off / Two Position	AX5010-0050	Auto shutoff assembly 2 position kit.
	Pneumatic Auto Shut-Off / Four Position	AX5010-0060	Auto shutoff assembly 4 position kit.
	Electric Auto Shut-Off / Two Position	AX5010-0070	Electric auto shutoff assembly 2 position kit.
	Electric Auto Shut-Off / Four Position	AX5010-0080	Electric auto shutoff assembly 4 position kit.
	Hand Control Stand	APS5030-XXXX	Manual, hand-operated control stand.
	Foot Control Stand	APS5020-XXXX	Manual, foot-operated control stand.
suo	Robotic Interface Control Stand	AX5010-0040	I/O block provided to communicate with components and existing or robotic controller.
Options	Dirt Leg	APS5000-XXXX	Dirt leg assembly for air filtration. (factory recommended)
	Center Divider	AX5050-XXXX	Center divider tube / 8" tall.
lig	Center Fence - Screen	AX5051-XXXX	An expanded metal screen divider used to partition the table into two separate loading/working stations.
Config.	Center Fence - Solid	AX5052-XXXX	A solid sheet metal divider used to partition the table into two separate loading/working stations.
	Center Fence - Polycarbonate	AX5053-XXXX	A solid transparent polycarbonate divider used to partition the table into two separate loading/working stations.
	Riser Base	AX5060-XXXX	Raise the turntable to a more ergonomic height for the operator(s).
	Audible/Visual Alarm	Custom	Audible and/or visual alarm to indicate movement .
S	Safety Guarding	Custom	Physical and/or electrical guarding to prevent personnel from entering equipment area during operation.
Custom Options	Lead-Ins	Custom	Welded plate side guides used to ease loading/unloading of racks on table by forktruck.
Opt	Scraper Bar	Custom	Welded bar stopper for fork truck rack placement/protection.
Ε	Corner Angles	Custom	Welded plate angles for rack placement mounted and the rack corners.
sto	Conical Locators	Custom	Bolt-on conical pads for open tube rack placement.
Cu	Error Proofing Pin	Custom	Bolt-on pin used to prevent misalignment or incorrect orientation of racks.
	Rack Present Sensors	Custom	Sensors to detect the presence of racks on either side of the table.
	Custom Controls Package	Custom	PLC controlled stand programmed by Align.
Some op	ptions may preclude other options.		



Round Air Caster Turntable Specifications

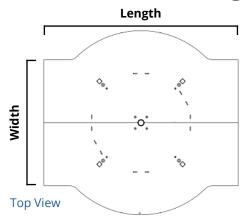
Model No. AX040	Capacity	Cycle Time 180° Fully Loaded ²	Base Size Diameter	Height Deflated ³	Caster Diameter	Air Flow Average
AX040-0060	8,000 Ib 3,629kg	10 - 16 Sec.	60" 1,524mm	7.09″ 180mm	12″ 305mm	28 SCFM 793L/m
AX040-0072	8,000 lb 3,629kg	10 - 16 Sec.	72'' 1,829mm	7.09″ 180mm	12″ 305mm	32 SCFM 906L/m
AX040-0084	12,000 Ib 5,443kg	12 - 16 Sec.	84'' 2,134mm	7.09" 180mm	17'' 432mm	32 SCFM 906L/m
AX040-0096	16,000 lb 7,257kg	12 - 18 Sec.	96" 2,438mm	7.09" 180mm	17'' 432mm	40 SCFM 1,133L/m
AX040-0108	16,000lb 7,257kg	14 - 20 Sec.	108″ 2,743mm	7.09″ 180mm	17'' 432mm	48 SCFM 1,359L/m
AX040-0120	16,000lb 7,257kg	14 - 20 Sec.	120" 3,048mm	7.09″ 180mm	17'' 432mm	48 SCFM 1,359L/m
AX040-0132	16,000lb 7,257kg	16 - 22 Sec.	132″ 3,353mm	7.09" 180mm	17'' 432mm	48 SCFM 1,359L/m
AX040-0144	16,000lb 7,257kg	16 - 24 Sec.	144″ 3,658mm	7.09″ 180mm	17'' 432mm	48 SCFM 1,359L/m

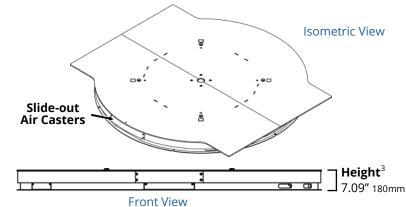
1. Capacity evenly distributed across the table. 2. Cycle time for 180° rotation. Times will vary depending on drive type and loading conditions. May decrease with lighter load.

Model No. AX040	Rack Example 1 W x D @ Max Cap.	Rack Example 2 W x D @ Max Cap.
AX040-0060	52" x 12" 1,320mm x 305mm	26" x 22" 660mm x 559mm
AX040-0072	62" x 15" 1,575mm x 381mm	32" x 28" 813mm x 711mm
AX040-0084	74″ x 18″ 1,880mm x 457mm	38" x 36" 965mm x 914mm
AX040-0096	84" x 22" 2,134mm x 559mm	50" x 40" 1,270mm x 1,016mm
AX040-0108	94" x 26" 2,388mm x 660mm	60" x 44" 1,524mm x 1,118mm
AX040-0120	102" x 30" 2,591mm x 762mm	68" x 48" 1,727mm x 1,219mm
AX040-0132	112" x 34" 2,845mm x 610mm	78" x 52" 1,981mm x 1,321mm
AX040-0144	122" x 38" 3,099mm x 965mm	88" x 56" 2,235mm x 1,422mm







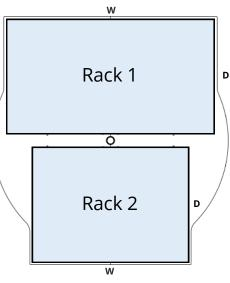


Square Air Caster Turntable Specifications

Model No.	Capacity	Cycle Time	Base Size	Тор	Size	Swing Radius	Air Flow
AX04X	Total ¹	180° Fully Loaded ²	Diameter	Max Width ⁴	Max Depth ⁴	max table size	Average
AX042-XXXXX	8,000 Ib 3,629kg	10 - 16 Sec.	60" 1,524mm	66″ 1,676mm	66" 1,676mm	48" 1,219mm	28 SCFM 793L/m
AX043-XXXXX	8,000 lb 3,629kg	10 - 16 Sec.	72″ 1,829mm	78″ 1,981mm	78″ 1,981mm	56″ 1,422mm	32 SCFM 906L/m
AX044-XXXXX	12,000lb 5,443kg	12 - 16 Sec.	84" 2,134mm	90″ 2,286mm	90″ 2,286mm	64" 1,626mm	32 SCFM 906L/m
AX045-XXXXX	16,000lb 7,257kg	12 - 18 Sec.	96" 2,438mm	102'' 2,591mm	102″ 2,591mm	72'' 1,829mm	40 SCFM 1,133L/m
AX046-XXXXX	16,000lb 7,257kg	14 - 20 Sec.	108″ 2,743mm	114″ 2,896mm	114″ 2,896mm	82″ 2,083mm	48 SCFM 1,359L/m
AX047-XXXXX	16,000lb 7,257kg	14 - 20 Sec.	120″ 3,048mm	126″ 3,200mm	126″ 3,200mm	90" 2,286mm	48 SCFM 1,359L/m
AX048-XXXXX	16,000lb 7,257kg	16 - 22 Sec.	132″ 3,353mm	138″ 3,505mm	138″ 3,505mm	98" 2,489mm	48 SCFM 1,359L/m
AX049-XXXXX	16,000lb 7,257kg	16 - 24 Sec.	144″ 3,658mm	150'' 3,810mm	150" 3,810mm	106" 2,692mm	48 SCFM 1,359L/m

1. Capacity evenly distributed across the table. 2. Cycle time for 180° rotation. Times will vary depending on drive type and loading conditions. May decrease with lighter load. 3. Inflated height

Model No. AX04X	Rack Example 1 W x D @ Max Cap.	Rack Example 2 W x D @ Max Cap.
AX042-XXXXX	52″ x 12″ 1,320mm x 305mm	26" x 22" 660mm x 559mm
AX043-XXXXX	62" x 15" 1,575mm x 381mm	32" x 28" 813mm x 711mm
AX044-XXXXX	84" x 42" 2,134m x 1,067mm	52" x 42" 1,321mm x 1,067mm
AX045-XXXXX	96" x 48" 2,438mm x 1,219mm	68" x 48" 1,727mm x 1,219mm
AX046-XXXXX	108" x 54" 2,743mm x 1,372mm	84" x 54" 2,134mm x 1,372mm
AX047-XXXXX	120" x 60" 3,048mm x 2,524mm	96" x 60" 2,438mm x 2,524mm
AX048-XXXXX	132" x 66" 3,353mm x 2,676mm	110" x 66" 2,794mm x 2,676mm
AX049-XXXXX	144" x 72" 3,658m x 2,829mm	124" x 72" 3,150mm x 2,829mm




Product Website

All Products

Interactive PDF

AX05X Overview Product Videos **Flush Floor Air Caster Turntable**



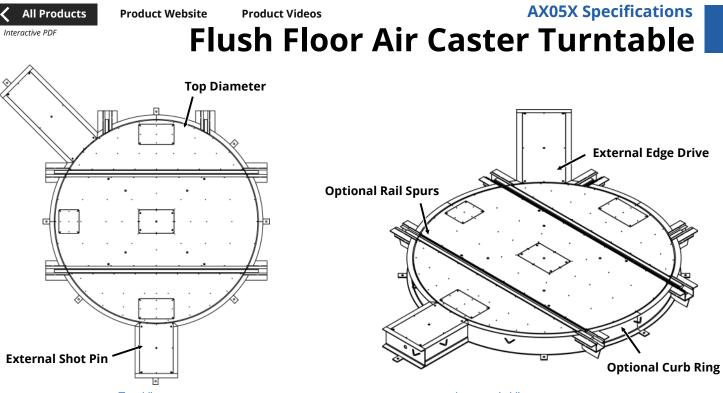
Flush Floor Air Caster Turntables package our popular Air Caster Turntable into a solution designed for operations needing turntables to interact with fork lifts or rail systems. Our flush floor systems are more practical than mechanical ones, with a capacity of 100,000 lbs, max top size of 324", and optional rail spurs and curb ring.

- Capacities up to 100,000 lbs. •
- Top sizes from 96" to 324"
- **Optional rail spurs and curb ring**
- Lower cost option compared to mechanical systems

Flush Floor Turntable Options

	Options	Part No.	Description
	Electric Edge Drive	AX5020-0060	AX050 series external electric drive assembly.
	Pneumatic Edge Drive	AX5020-0070	AX050 series external pneumatic drive assembly / lubed motor.
	Internal 180° Shock Stop with Precision Locator	AX5030-0022	AX050 series turntable shock stop with prox. sensor assembly kit.
	External Shot Pin	AX5030-0031	AX050 series shot pin assembly kit.
ns	Pneumatic Auto Shut-Off / Two Position	AX5012-0050	Auto shutoff assembly 2 position kit.
ptions	Pneumatic Auto Shut-Off / Four Position	AX5012-0060	Auto shutoff assembly 4 position kit.
ō	Electric Auto Shut-Off / Two Position	AX5012-0070	Electric auto shutoff assembly 2 position kit.
	Electric Auto Shut-Off / Four Position	AX5012-0080	Electric auto shutoff assembly 4 position kit.
	Rail Spurs	Custom	Two or Four way in-ground rail spurs.
	Curb Ring	Custom	External curb ring outlining pit dimensions and protecting turntable.
	Custom Table Top Material	Custom	Treaded, diamond, slip knot or aluminum top plating available.
Available	in conjunction with AX04X Air Caster Turntable	configurable and custom or	tions

Available in conjunction with AX04X Air Caster Turntable configurable and custom options.



Top View

Isometric View

Flush Floor Air Caster Turntable Specifications

Model No.	Capacity	Тор	Size	Base Size	Height	Caster	Air Flow
AX05X	Total	Min Top Dia.	Max Top Dia.	Diameter	Deflated ¹	Diameter	Average
AX050-0096	20,000lb	96"	120″	96″	10.5″	20"	48 SCFM
	9,072kg	2,438mm	3,048mm	2,438mm	^{267mm}	508mm	1,359L/m
AX050-0120	20,000 Ib	120''	144''	120″	10.5″	20"	48 SCFM
	9,072kg	3,048mm	3,658mm	3,048mm	^{267mm}	508mm	1,359L/m
AX050-0144	20,000 lb	144″	168″	144″	10.5″	20″	48 SCFM
	9,072kg	3,658mm	4,267mm	3,658mm	^{267mm}	508mm	1,359L/m
AX050-0168	20,000 Ib	168''	192″	168″	10.5″	24"	66 SCFM
	9,072kg	4,267mm	4,877mm	4,267mm	^{267mm}	610mm	1,869L/m
AX050-0192	20,000 lb	192″	216"	192″	10.5″	24″	66 SCFM
	9,072kg	4,877mm	2,438mm	4,877mm	^{267mm}	610mm	1,869L/m
AX051-0144	100,000 Ib	144"	180''	144″	13″	30″	114 SCFM
	45,359kg	3,658mm	4,572mm	3,658mm	^{330mm}	762mm	3,228L/m
AX051-0180	100,000lb	180''	216"	180″	13″	30″	114 SCFM
	45,359kg	4,572mm	5,486mm	4,572mm	^{330mm}	762mm	3,228L/m
AX051-0216	100,000lb	216"	252″	216"	13″	30″	114 SCFM
	45,359kg	5,486mm	6,401mm	5,486mm	^{330mm}	762mm	3,228L/m
AX051-0252	100,000lb	252″	288″	252"	13″	36″	138 SCFM
	45,359kg	6,401mm	7,315mm	6,401mm	^{330mm}	914mm	3,908L/m
AX051-0288	100,000lb	288″	324″	288"	13″	36″	138 SCFM
	45,359kg	7,315mm	8,230mm	7,315mm	^{330mm}	914mm	3,908L/m

1. Inflated height adds approximately .25"(6mm) - 1.5"(38mm).

AX02X Overview

Product Videos

Product Website

All Products

Interactive PDF

High Speed Air Caster Turntable



Robotic manufacturing demands precision and speed. Hit your work cell's target cycle times with a High-Speed Air Caster Turntable. Powered by air caster technology, our product development team designed this turntable family from the ground up with highspeed oscillation and precision positioning for work cell applications.

- Capacities up to 10,000 lbs. (5,000 lbs. per side)
- Low down height of 8.375"
- Top sizes from 108" to 156"
- 180° cycle times in as low as 6 seconds
- Integrate easily with robotic work cells

Features & Benefits



Easy to Maintain

Turntables allow for components to be replaced without removing the table top, ultimately reducing downtime. Few moving parts lead to a lower chance of needed maintenance.



Electric Drives

The two electric drives in the middle of the table provide the force required to rotate the table 180° in 6 seconds, with a shot pin precisely stopping the table to +/- 1/16 of an inch.



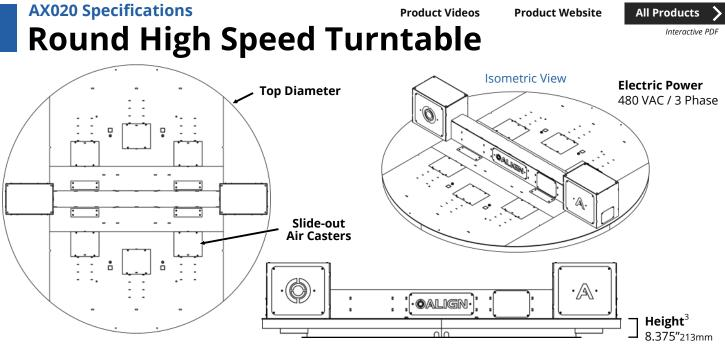
Low Load Height

The tables have a low load height of 8" making it easy to load and unload the tables. Operators can access the components by easily stepping onto the turntable.

High Speed Turntable

	Options	Part No.	Description
	Basic Control Stand	AX5011-XXXX	Standard pneumatic control valves with electrical enclosure and PLC program.
	Auxillary Control Stand	AX5040-XXXX	Remote mounted control stand.
S	Robotic Interface Control Stand	AX5081-XXXX	Customer PLC operated control stand. I/O block provided to communicate with components.
	Dirt Leg	APS5000-XXXX	Dirt leg assembly for air filtration. (factory recommended)
Config. Options	Center Fence - Screen	AX5054-XXXX	An expanded metal screen divider used to partition the table into two separate loading/working stations.
	Center Fence - Solid	AX5055-XXXX	A solid sheet metal divider used to partition the table into two separate loading/working stations.
	Center Fence - Polycarbonate	AX5056-XXXX	A solid sheet metal divider used to partition the table into two separate loading/working stations.
OD	Riser Base	AX5060-XXXX	Raise the turntable to a more ergonomic height for the operator(s).
ŭ	Slip Ring	AX5090-XXXX	Provide electrical supply to the tabletop.
	Rotary Union	AX5091-XXXX	Provide air supply to the tabletop.
	Slip Ring Union	AX5092-XXXX	Provide electrical and air supply to the tabletop.
	Central Grounding	AX5093-XXXX	Centrally located grounding point.
	Audible/Visual Alarm	Custom	Audible and/or visual alarm to indicate movement.
	Safety Guarding	Custom	Physical and/or electrical guarding to prevent personnel from entering equipment area during operation.
tom Options	Lead-Ins	Custom	Welded plate side guides used for ease of loading/unloading racks on table by forktruck.
) pti	Scraper Bar	Custom	Welded bar stopper for fork truck rack placement/protection.
E E	Corner Angles	Custom	Welded plate angles for rack placement mounted and the rack corners.
sto	Conical Locators	Custom	Bolt-on conical pads for open tube rack placement.
Cus	Error Proofing Pin	Custom	Bolt-on pin used to prevent misalignment or incorrect orientation of racks.
	Rack Present Sensors	Custom	Sensors to detect the presence of racks on either side of the table.
	Custom Controls Package	Custom	PLC controlled stand programmed by Align.

Some options may preclude other options.



Top View

Front View

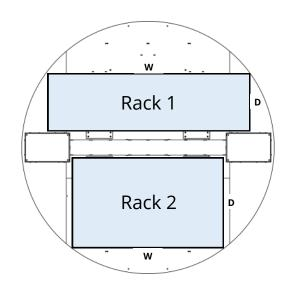
Round High Speed Turntable Specifications

Model No. AX020	Capacity	Cycle Time 180° Fully Loaded ²	Top Size Diameter	Base Size	Height Deflated ³	Caster Diameter	Air Flow Average
AX020-0108	10,000lb 4,536kg	6 Seconds	108″ 2,743mm	72″ 1,829mm	8.375" 213mm	12″ 305mm	60 SCFM 1,699L/m
AX020-0120	10,000lb 4,536kg	6.5 Seconds	120″ 3,048mm	84" 2,134mm	8.375" 213mm	12″ ^{305mm}	60 SCFM 1,699L/m
AX020-0132	10,000lb 4,536kg	6.5 Seconds	132″ 3,353mm	96" 2,438mm	8.375" 213mm	14″ 356mm	75 SCFM 2,124L/m
AX020-0144	10,000lb 4,536kg	7 Seconds	144'' 3,658mm	108" 2,743mm	8.375" 213mm	14″ 356mm	75 SCFM 2,124L/m
AX020-0156	10,000lb 4,536kg	7 Seconds	156″ 3,962mm	120″ 3,048mm	8.375" 213mm	14″ 356mm	75 SCFM 2,124L/m

1. 5,000 lbs. per side, 10,000 lbs. total. 2. Cycle time for 180° rotation. Times will vary depending on loading conditions. May decrease with lighter load.

3. Inflated height adds approximately .25"(6mm) - 1"(25mm).

Model No. AX020	Rack Size Example 1 ^{W x D}	Rack Size Example 2 ^{W × D}
AX020-0108	72" x 28" 1,829mm x 711mm	44" x 42" 1,118mm x 1,067mm
AX020-0120	84″ x 30″ 2,134mm x 762mm	56" x 46" 1,422mm x 1,168mm
AX020-0132	96″ x 32″ 2,438mm x 813mm	68" x 48" 1,727mm x 1,219mm
AX020-0144	108″ x 34″ 2,743mm x 864mm	80" x 52" 2,032mm x 1,321mm
AX020-0156	120" x 36" 3,048mm x 914mm	92" x 56" 2,337mm x 1,422mm



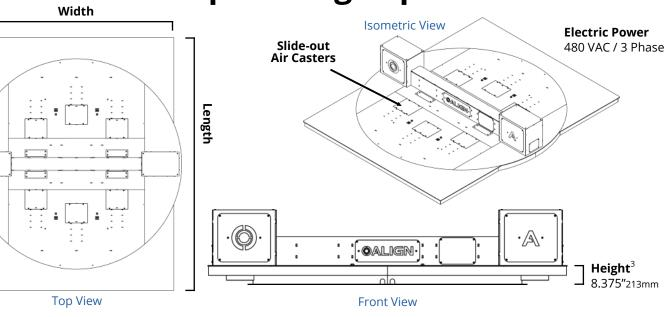
Example rack sizes are not a minimum or maximum rack size. Consult with application engineer for assistance with sizing.



Interactive PDF

Product Videos AX021 Specifications Square High Speed Turntable

cruciive i bi



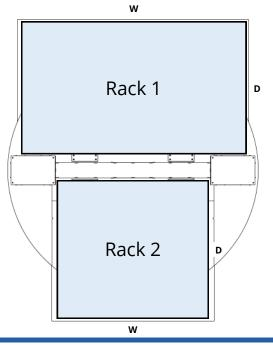
Square High Speed Turntable Specifications

Model No.	Capacity	Cycle Time	Base Size	Top Size		Air Flow
AX021	Total ¹	180° Fully Loaded ²	Diameter	Max Width ⁴	Max Depth ⁴	Average
AX021-0108	10,000lb 4,536kg	6 Seconds	72″ 1,829mm	104'' 2,642mm	114″ 2,896mm	60 SCFM 1,699L/m
AX021-0120	10,000lb 4,536kg	6.5 Seconds	84" 2,134mm	116″ 2,946mm	126" 3,200mm	60 SCFM 1,699L/m
AX021-0132	10,000lb 4,536kg	6.5 Seconds	96" 2,438mm	128'' 3,251mm	138" 3,505mm	75 SCFM 2,124L/m
AX021-0144	10,000lb 4,536kg	7 Seconds	108″ 2,743mm	140″ 3,556mm	150" 3,810mm	75 SCFM 2,124L/m
AX021-0156	10,000lb 4,536kg	7 Seconds	120″ 3,048mm	152″ 3,861mm	162'' 4,115mm	75 SCFM 2,124L/m

1. 5,000 lbs. per side, 10,000 lbs. total. 2. Cycle time for 180° rotation. Times will vary depending on loading conditions. May decrease with lighter load.

3. Inflated height adds approximately .25"(6mm) - 1"(25mm). 4. Standard lengths available in 6" increments.

Model No. AX021	Swing Radius at max table size	Rack Size Example #1 ^{W x D}	Rack Size Example #2 ^{W x D}
AX021-0108	62″	96" x 28"	44" x 36"
	3,511mm	2,438mm x 711mm	1,118mm x 914mm
AX021-0120	75″	108" x 40"	56" x 48"
	4,219mm	2,743mm x 1,016mm	1,422mm x 1,219mm
AX021-0132	87″	120" x 52"	68" x 60"
	4,927mm	3,048mm x 1,321mm	1,727mm x 1,524mm
AX021-0144	100"	132" x 64"	80" x 72"
	5,663mm	3,353mm x 1,626mm	2,032mm x 1,829mm
AX021-0156	113″	144" x 76"	92" x 84"
	6,400mm	3,658mm x 1,930mm	2,337mm x 2,134mm



Example rack sizes are not a minimum or maximum rack size. Consult with application engineer for assistance with sizing. **APS07X Overview**

Product Videos

Product Website

All Products

Interactive PDF

Precision Mechanical Turntable



Maximize efficiency in your robotic cell with the Precision Mechanical Turntable. The table is accurate up to 0.01" and boasts a weight capacity up to 5,000 lbs. It can be easily integrated into existing or future work cells thanks to its compatibility with all major robotic controllers. Customizable round and rectangular tops are available from 60" up to 120".

- Capacities up to 5,000 lbs.
- Table edge accuracy ≤ 0.01"
- Integrate easily with robotic work cells
- Resolver for accurate, infinite positioning
- Fully programable system, turn-key operation available

Features & Benefits



High speed Accuracy

High speed mechanical turntable with accuracy of $\leq 0.01''$ (0.254mm) at table edge, meeting the demands that are required for robotic applications.

Integration

The turntable can be easily integrated into existing or future working cells and compatible with all major robotic controllers.

Easy to Maintain

All major components can be easily maintained and replaced from central maintenance hatch and side mounted auxiliary cover plates. All Products

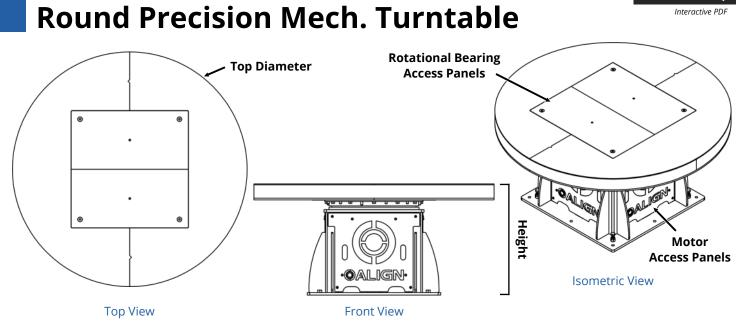
Interactive PDF

Precision Mechanical Turntable

	Options	Part No.	Description
	Central Grounding Block	APS5041-0130	Table mounted spring loaded 500A rotary block with shavings capture bracket.
	Basic Control Stand	APS5011-XXXX	Standard electrical enclosure and PLC program.
	Auxiliary Control Stand	APS5031-XXXX	Remote mounted control stand.
su	Robotic Interface Control Stand	APS5081-XXXX	Customer PLC operated control stand. I/O block provided to communicate with components.
otio	Center Divider	APS5053-XXXX	Center divider tube / 8" tall.
Config. Options	Center Fence - Screen	APS5054-XXXX	An expanded metal screen divider used to partition the table into two separate loading/working stations.
gilu	Center Fence - Solid	APS5055-XXXX	A solid sheet metal divider used to partition the table into two separate loading/working stations.
S	Center Fence - Polycarbonate	APS5056-XXXX	A solid transparent polycarbonate divider used to partition the table into two separate loading/working stations.
	Riser Base	APS5060-XXXX	Raise the turntable to a more ergonomic height for the operator(s).
	Slip Ring	APS5090-XXXX	Provide electrical supply to the tabletop.
	Audible/Visual Alarm	Custom	Audible and/or visual alarm to indicate movement.
	Safety Guarding	Custom	Physical and/or electrical guarding to prevent personnel from entering equipment area during operation.
ns	Lead-Ins	Custom	Welded plate side guides used for ease of loading/unloading racks on table by forktruck.
Custom Options	Scraper Bar	Custom	Welded bar stopper for fork truck rack placement/protection.
ор	Corner Angles	Custom	Welded plate angles for rack placement mounted and the rack corners.
EO	Conical Locators	Custom	Bolt-on conical pads for open tube rack placement.
ust	Error Proofing Pin	Custom	Bolt-on pin used to prevent misalignment or incorrect orientation of racks.
0	Rack Present Sensors	Custom	Sensors to detect the presence of racks on either side of the table.
	Custom Controls Package	Custom	PLC controlled stand programmed by Align.
	Positive Stop Brake	Custom	Mechanical locking mechanism to guarantee repeatability.
Some on	tions may preclude other options.		

Some options may preclude other options.

Interactive PDF



Round Precision Mechanical Turntable Specifications

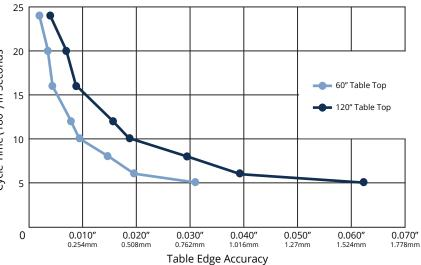
Model No. APS070	Capacity	Cycle Time Fastest/Standard ²	Accuracy Fastest/Standard	Top Size Diameter ³	Height	Base Size
APS070-0060	5,000 Ib 2,268kg	4.5 Seconds	0.066° 0.018°	60" 1,524mm	38" 965mm	40" x 40" 1,016mm - 1,016mm
APS070-0072	5,000 lb 2,268kg	5 Seconds	0.059° _{0.018°}	72″ 1,829mm	38" 965mm	40" x 40" 1,016mm - 1,016mm
APS070-0084	5,000 lb 2,268kg	5.5 Seconds 10 Seconds	0.054° 0.018°	84" 2,134mm	38″ 965mm	40" x 40" 1,016mm - 1,016mm
APS070-0096	5,000 lb 2,268kg	6 Seconds	0.050° _{0.018°}	96" 2,438mm	38″ 965mm	40" x 40" 1,016mm - 1,016mm
APS070-0108	5,000 lb 2,268kg	6.5 Seconds	0.046° 0.018°	108″ 2,743mm	38″ 965mm	40" x 40" 1,016mm - 1,016mm
APS070-0120	5,000 lb 2,268kg	7 Seconds 10 Seconds	0.042° 0.018°	120'' 3,048mm	38" 965mm	40" x 40" 1,016mm - 1,016mm

1. Capacity based on two racks at 2,500lb per side. 2. Cycle considered to be 180° rotation. 3. Consult with application engineer for assistance with sizing.

Cycle Time vs Table Edge Accuracy

Seconds RPM 60" Top 120" Top 5 Seconds 5 0.037" 0.062" s 6 Seconds 5 0.024" 0.039" s 6 Seconds 5 0.018" 0.030" s 8 Seconds 3.75 0.018" 0.030" s 10 Seconds 3 0.01" 0.019" s	Cycle Time	cle Time Speed Accuracy					
5 Seconds 5 0.037" 0.062" pg 6 Seconds 5 0.024" 0.039" pg 6 Seconds 5 0.024" 0.039" pg 8 Seconds 3.75 0.018" 0.030" pg 10 Seconds 3 0.01" 0.019" 0.483mm	Seconds	RPM	60" Top	120" Тор			
6 Seconds 5 0.024" 0.039" 0.991mm <	5 Seconds	5			onds		
8 Seconds 3.75 0.018" 0.457mm 0.030" 0.762mm 0 10 Seconds 3 0.01" 0.254mm 0.019" 0.483mm 0	6 Seconds	5			') in Sec		
10 Seconds 3 0.01" 0.019" 는 0.254mm 0.483mm 원	8 Seconds	3.75			าe (180°		
	10 Seconds	3			/cle Tin		
12 Seconds 2.5 0.01" 0.016" ⁽⁾ 0.254mm 0.406mm	12 Seconds	2.5			Ú		
16 Seconds 1.875 0.01" 0.01" 0.254mm 0.254mm 0.254mm	16 Seconds	1.875					

Cycle Time vs Table Edge Accuracy





APS071 Specifications

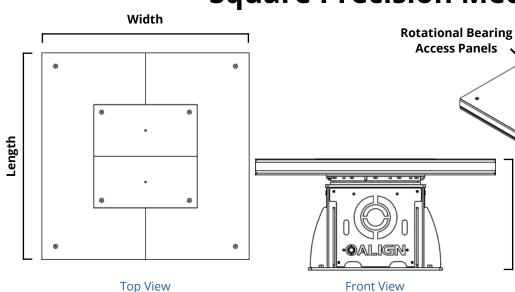
Isometric View

Motor

Access Panels

Interactive PDF

Square Precision Mech. Turntable

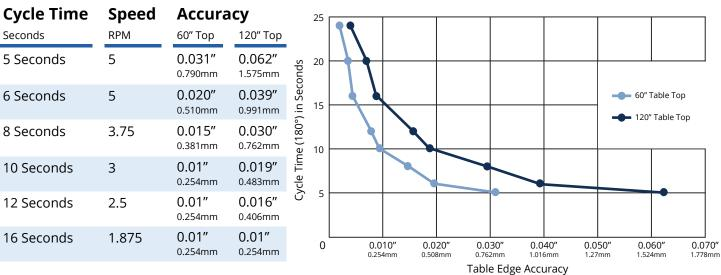


Square Precision Mechanical Turntable Specifications

Model No. APS071	Capacity	Cycle Time Fastest/Standard ²	Accuracy Fastest/Standard	Top Size L / D (Min-Max) ³	Height	Base Size
APS071-0060	5,000 lb 2,268kg	4.5 Seconds	0.066° 0.018°	40" - 60" 1,016mm - 1,524mm	38″ 965mm	40" x 40" 1,016mm - 1,016mm
APS071-0072	5,000lb 2,268kg	5 Seconds 10 Seconds	0.059° _{0.018°}	60" - 72" 1,524mm - 1,829mm	38″ 965mm	40" x 40" 1,016mm - 1,016mm
APS071-0084	5,000lb 2,268kg	5.5 Seconds	0.054° 0.018°	72" - 84" 1,829mm - 2,134mm	38″ 965mm	40" x 40" 1,016mm - 1,016mm
APS071-0096	5,000lb 2,268kg	6 Seconds	0.050° _{0.018°}	84" - 96" 2,134mm - 2,438mm	38″ 965mm	40" x 40" 1,016mm - 1,016mm
APS071-0108	5,000lb 2,268kg	6.5 Seconds	0.046° 0.018°	96" - 108" 2,438mm - 2,743mm	38″ 965mm	40" x 40" 1,016mm - 1,016mm
APS071-0120	5,000lb 2,268kg	7 Seconds	0.042° ^{0.018°}	108" - 120" 2,743mm - 3,048mm	38" 965mm	40" x 40" 1,016mm - 1,016mm

1. Capacity based on two racks at 2,500lb per side. 2. Cycle considered to be 180° rotation. 3. Consult with application engineer for assistance with sizing.

Cycle Time vs Table Edge Accuracy



Cycle Time vs Table Edge Accuracy


Height

APS06X Overview Mechanical Turntable

Product Videos Pr



Interactive PDF



Take your robotic manufacturing to the next level of performance with mechanical indexing turntables. Designed for integration into robotic work cells, our turntables feature slewing drive that can handle continuous and cycle-on-demand applications. As with all of our products, the mechanical turntable is designed and built in the United States.

- Capacities up to 35,000 lbs.
- Low down height of 16"
- Easy access to internal components
- Customizable amount of stations based on station capacity and distance from center.

Features & Benefits



Slewing Drive

Features include a high-performance slewing drive that can handle continuous and cycle-on-demand applications with 0.3 degrees of accuracy with optional shot pin.



Low Maintenance

All electric unit built to minimize wear and potential downtime with few moving parts and easy access to internal components if an issue arises. Interactive PDF

Mechanical Turntable

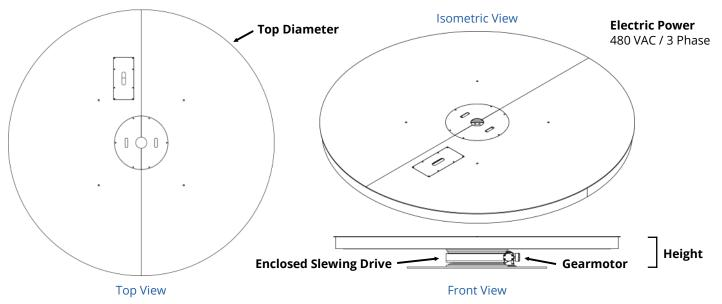
	Options	Part No.	Description
ns	External Shot Pin	APS5021-0030	External electrical shot pin for positioning of mechanical turntable up to $\pm 1/16$ "
ptions	Electric Auto Shut-Off / Two Position	APS5050-0070	Electric limit switch to disengage table at designated positions.
ō	Electric Auto Shut-Off / Four Position	APS5050-0080	Electric limit switch to disengage table at designated positions.
	Basic Control Stand	APS5011-XXXX	Standard electrical enclosure and PLC program.
	Auxiliary Control Stand	APS5031-XXXX	Remote mounted control stand.
	Robotic Interface Control Stand	APS5081-XXXX	Customer PLC operated control stand. I/O block provided to communicate with components.
S	Center Divider	APS5061-XXXX	Center divider tube / 8" tall.
tion	Center Fence - Screen	APS5062-XXXX	An expanded metal screen divider used to partition the table into two separate loading/working stations.
. Opt	Center Fence - Solid	APS5063-XXXX	A solid sheet metal divider used to partition the table into two separate loading/working stations.
Config. Options	Center Fence - Polycarbonate	APS5064-XXXX	A solid transparent polycarbonate divider used to partition the table into two separate loading/working stations.
Cor	Riser Base	APS5060-XXXX	Raise the turntable to a more ergonomic height for the operator(s).
-	Slip Ring	APS5090-XXXX	Provide electrical supply to the tabletop.
	Rotary Union	APS5091-XXXX	Provide air supply to the tabletop.
	Slip Ring Union	APS5092-XXXX	Provide electrical and air supply to the tabletop.
	Central Grounding	APS5093-XXXX	Centrally located grounding point.
	Audible/Visual Alarm	Custom	Audible and/or visual alarm to indicate movement.
S	Safety Guarding	Custom	Physical and/or electrical guarding to prevent personnel from entering equipment area during operation.
ptions	Lead-Ins	Custom	Welded plate side guides used for ease of loading/unloading racks on table by forktruck.
	Scraper Bar	Custom	Welded bar stopper for fork truck rack placement/protection.
E	Corner Angles	Custom	Welded plate angles for rack placement mounted and the rack corners.
sto	Conical Locators	Custom	Bolt-on conical pads for open tube rack placement.
Custom O	Error Proofing Pin	Custom	Bolt-on pin used to prevent misalignment or incorrect orientation of racks.
-	Rack Present Sensors	Custom	Sensors to detect the presence of racks on either side of the table.
	Custom Controls Package	Custom	PLC controlled stand programmed by Align.

Some options may preclude other options.

APS060 Specifications Mechanical Turntable

Product Videos Product Website

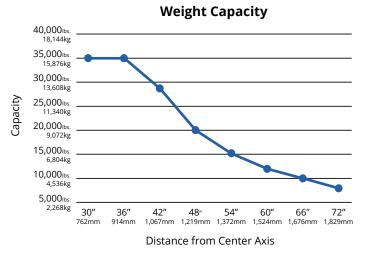
Interactive PDF



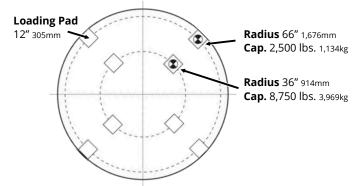
Mechanical Turntable Specifications

Model No. APS060	Capacity Total ¹	Top Size Diameter	Height	Base Size	RPM Min - Max ²	Accuracy Degrees ³
APS060-0072	35,000 lb 15,876kg	72″ 1,829mm	16″ 406mm	70" x 70" 1,778mm x 1,778mm	0.5 - 2.2 RPM	0.3°
APS060-0084	35,000 lb 15,876kg	84'' 2,134mm	16″ ^{406mm}	70" x 70" 1,778mm x 1,778mm	0.5 - 2.2 RPM	0.3°
APS060-0096	35,000 lb 15,876kg	96" 2,438mm	16″ ^{406mm}	70" x 70" 1,778mm x 1,778mm	0.5 - 2.2 RPM	0.3°
APS060-0108	35,000 lb 15,876kg	108″ 2,743mm	16″ ^{406mm}	70" x 70" 1,778mm x 1,778mm	0.5 - 2.2 RPM	0.3°
APS060-0120	35,000 lb 15,876kg	120" 3,048mm	16″ ^{406mm}	70" x 70" 1,778mm x 1,778mm	0.5 - 2.2 rpm	0.3°
APS060-0132	35,000 lb 15,876kg	132″ 3,353mm	16″ ^{406mm}	70" x 70" 1,778mm x 1,778mm	0.5 - 2.2 rpm	0.3°
APS060-0144	35,000 lb 15,876kg	144" 3,658mm	16″ ^{406mm}	70" x 70" 1,778mm x 1,778mm	0.5 - 2.2 RPM	0.3°

1. Based on centrally located load (see chart below) 2. 2RPM fixed, Unless controlled by optional VFD. 3. Based on slewing drive rated backlash



Example CG Table Diagram 144" 3,658mm Diameter



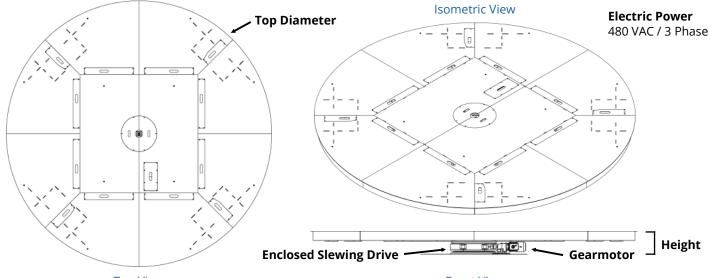
Consult with application engineer for assistance with sizing.



Interactive PDF

APS061 Specifications

Mechanical Turntable



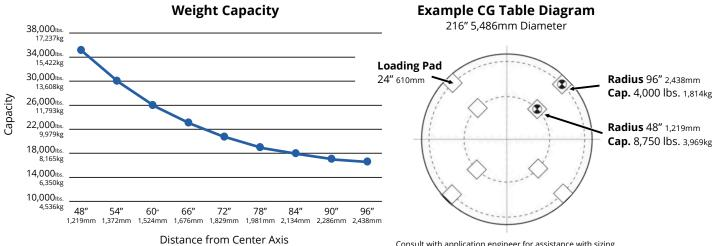
Top View

Front View

Mechanical Turntable Specifications

Model No. APS061	Capacity	Top Size	Height	Base Size	RPM Min - Max ²	Accuracy Degrees ³
APS061-0144	35,000 Ib 15,876kg	144" 3,658mm	16″ ^{406mm}	70" x 70" 1,778mm x 1,778mm	0.5 - 2.2 RPM	0.3°
APS061-0156	35,000 Ib 15,876kg	156" 3,962mm	16″ ^{406mm}	70" x 70" 1,778mm x 1,778mm	0.5 - 2.2 RPM	0.3°
APS061-0168	35,000 Ib 15,876kg	168'' 4,267mm	16″ ^{406mm}	70" x 70" 1,778mm x 1,778mm	0.5 - 2.2 RPM	0.3°
APS061-0180	35,000 Ib 15,876kg	180" 4,572mm	16″ ^{406mm}	70" x 70" 1,778mm x 1,778mm	0.5 - 2.2 RPM	0.3°
APS061-0192	35,000 Ib 15,876kg	192″ 4,877mm	16″ ^{406mm}	70" x 70" 1,778mm x 1,778mm	0.5 - 2.2 RPM	0.3°
APS061-0204	35,000 Ib 15,876kg	204" 5,182mm	16″ ^{406mm}	70" x 70" 1,778mm x 1,778mm	0.5 - 2.2 RPM	0.3°
APS061-0216	35,000 Ib 15,876kg	216" 5,486mm	16″ ^{406mm}	70" x 70" 1,778mm x 1,778mm	0.5 - 2.2 rpm	0.3°

1. Based on centrally located load (see chart below) 2. 2RPM fixed, Unless controlled by optional VFD. 3. Based on slewing drive rated backlash



Consult with application engineer for assistance with sizing.

AX010 Overview

Product Videos

All Products

Interactive PDI

Product Website Heavy Duty Mechanical Turntable



Heavy Duty Mechanical Turntable features a geared slewing bearing allowing for high weight capacities up to 150,000 lbs, standard sizes from 48" to 120" and the ability to run extended amounts of time. Custom top sizes are available, and if needed, with larger load sizes, wheels will be added in order to give the table additional stability. These turntables are also excellent for outdoor areas or areas that an air supply cannot be easily connected.

- Capacities up to 150,000 lbs.
- Top sizes from 48" to 120"
- Integrate easily with robotic work cells
- If needed, larger table sizes can have wheels added for table stability

Features & Benefits



Slewing Bearing Drive

Features include a high-performance drive that can handle continuous and cycle-on-demand applications with 0.3 degrees of accuracy with optional shot pin.

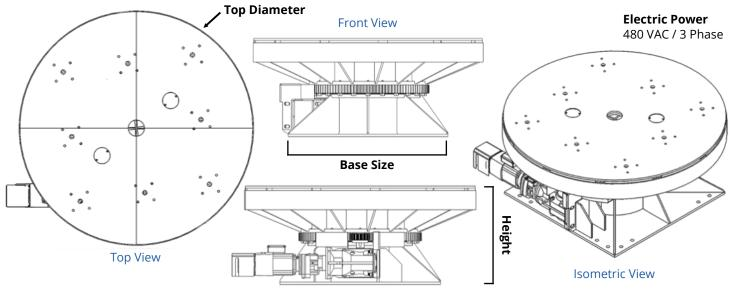


Low Maintenance

This all electric unit is built to minimize wear and potential downtime with few moving parts and easy access to internal components if an issue arises.



Heavy Duty Mechanical Turntable



Side View

High Capacity Turntable Specifications

Model No. ^{AX010}	Capacity	Top Size Diameter	Height	RPM Min - Max ²	Accuracy Degrees	Base Size
AX010-048	150,000lb 68,039kg	48'' 1,219mm	31″ ^{787mm}	0 - 1 rpm	0.3°	50" x 50" 1,270mm x 1,270mm
AX010-060	150,000 Ib 68,039kg	60" 1,524mm	31″ ^{787mm}	0 - 1 rpm	0.3°	50" x 50" 1,270mm x 1,270mm
AX010-072	150,000lb 68,039kg	72'' 1,829mm	31″ ^{787mm}	0 - 1 rpm	0.3°	50" x 50" 1,270mm x 1,270mm
AX010-084	150,000 lb 68,039kg	84" 2,134mm	31″ ^{787mm}	0 - 1 rpm	0.3°	50" x 50" 1,270mm x 1,270mm
AX010-096	125,000lb 56,699kg	96″ 2,438mm	31″ ^{787mm}	0 - 1 rpm	0.3°	50" x 50" 1,270mm x 1,270mm
AX010-108	100,000 Ib 45,359kg	108″ 2,743mm	31″ ^{787mm}	0 - 1 rpm	0.3°	50" x 50" 1,270mm x 1,270mm
AX010-120	100,000lb 45,359kg	120" 3,048mm	31″ ^{787mm}	0 - 1 rpm	0.3°	50" x 50" 1,270mm x 1,270mm

1. Based on centrally located load (see chart below) 2. 1RPM fixed, Unless controlled by optional VFD.

APS02X Overview


Product Videos

Product Website

All Products

Interactive PDF

Heavy Duty Head & Tailstock



Align Production Systems Heavy Duty Head & Tailstock Positioners deliver variable-speed rotation in either direction to optimize your fabrication or assembly operation. Our positioners are designed to improve worker ergonomics in your fabrication, assembly, and repair operations by positioning the workpiece into the ideal work position.

- Capacities up to 35,000 lbs.
- Rotational torque up to 190,000in/lb
- All electric unit with no hydraulic mess
- Optional centrally located grounding point for the whole machine

Available Models

Heavy Duty Welding Positioners

Align Production Systems offers a fixed and adjustable model of our Head & Tailstock to optimize worker ergonomics when welding.

Fixed Head & Tailstock

Improve worker safety and weld quality by easily positioning weldments.

Adjustable Head & Tailstock

Adds height and or length adjustment to further fine tune weldments into the optimal welding position.





Product Videos

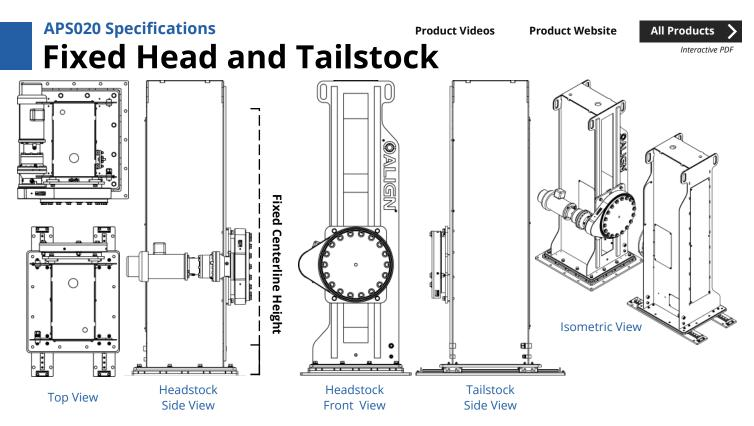


APS02X Specifications

Heavy Duty Head & Tailstock

	Options	Part No.	Description
	Auxiliary Control Option / Pendant / HD Head & Tailstock	APS5040-0100	Handheld wired pendant controller.
	Auxiliary Control Option / Foot / HD Head & Tailstock	APS5040-0110	Foot operated controller.
ptions	Auxiliary Control Option / Remote Stand / HD Head & Tailstock	APS5040-0120	Remote mounted control stand.
Opt	Auxiliary Control Option / Wireless Pendant / HD Head & Tailstock	APS5040-0130	Handheld wireless pendant controller.
	Central Grounding / 800A / HD Head & Tailstock	APS5041-0100	800A central grounding system. (Not compatible with 35,000 lbs capacity unit)
	Central Grounding / 1500A / HD Head & Tailstock	APS5041-0110	1500A central grounding system.
ns	Basic Control Stand	APS5043-XXXX	Standard electrical enclosure and PLC program.
Options	Horizontal Adjustment Rails	APS5045-XXXX	Linear rail mounted tailstock for horizontal direction adjustment.
	Vertical Rail Bellows	APS5046-XXXX	Mounted bellows for protection of the vertical travel ball screw.
Config.	Horizontal Rail Bellows	APS5047-XXXX	Mounted bellows for protection of the horizontal travel linear rails.
Col	Riser Base	APS5049-XXXX	Adjust the machine for a more ergonomic height for the operator(s).
	Audible/Visual Alarm	Custom	Audible and/or visual alarm to indicate movement.
Custom Options	Safety Guarding	Custom	Physical and/or electrical guarding to prevent personnel from entering equipment area during operation.
Dpt	Conical Locators	Custom	Bolt-on conical pads for open tube rack placement.
Ε	Error Proofing Pin	Custom	Bolt-on pin used to prevent misalignment or incorrect orientation of racks.
sto	Rack Present Sensors	Custom	Sensors to detect the presence of racks on either side of the table.
CUS	Custom Controls Package	Custom	PLC controlled stand programmed by Align.
	Custom Tooling Interface	Custom	Custom designed tooling for fixturing customer components.
Some on	tions may preclude other options		

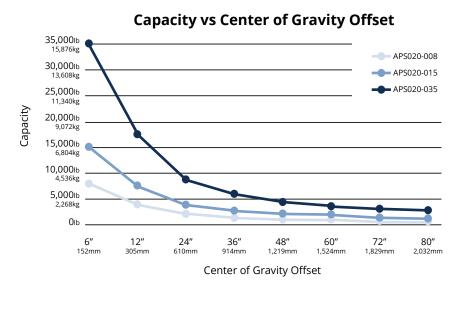
Some options may preclude other options.

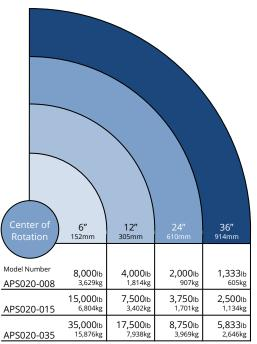


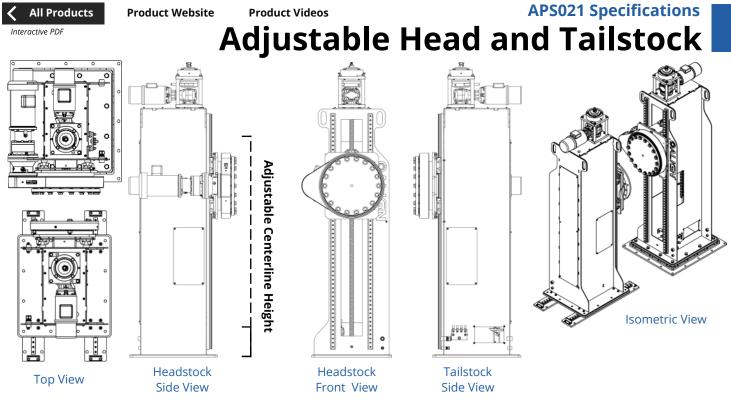
Fixed Head and Tailstock Specifications

Model No.	Capacity	Rota	Rotational		Optional Grounding	
APS020	Total ¹	Torque ²	RPM	Min - Max	Max Current	
APS020-008	8,000 Ib 3,629kg	48,000 in/lb 5,423Nm	0.1 - 3.0 RPM (Variable)	18" - 80" 457mm - 2,032mm	800A	
APS020-015	1 5,000 Ib _{6,804kg}	75,000 in/lb 8,474Nm	0.1 - 2.0 RPM (Variable)	18" - 80" 457mm - 2,032mm	800A	
APS020-035	35,000lb 15,876kg	190,000in/lb 21,467Nm	0.04 - 0.9 RPM (Variable)	18 " - 80" 457mm - 2,032mm	1,500A	

1. Based on Head and Tailstock each holding half the listed weight. 2. Max rotational load, including fixturing. Consult with application engineer for assistance with sizing.





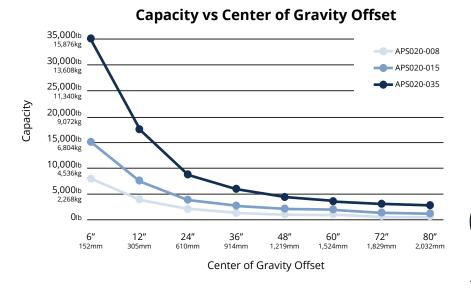


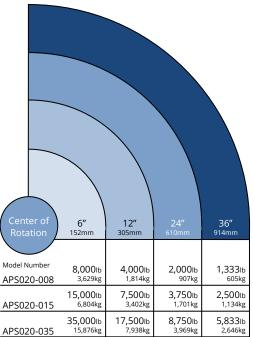
Adjustable Head and Tailstock Specifications

Model No.	Capacity	Rotat	ional	Ve	rtical	Height	Grounding
APS021	Total ¹	Torque ²	RPM	Travel	Travel Speed	Min - Max	Max Current
APS021-008	8,000 Ib 3,629kg	48,000 in/lb 5,423Nm	0.1 - 3.0 RPM (Variable)	60" 1,524mm	1.7 - 34.0 in/min (Var)	16" - 76" 406mm - 1,930mm	800A
APS021-015	15,000lb _{6,804kg}	75,000 in/lb _{8,474Nm}	0.1 - 2.0 RPM (Variable)	60" 1,524mm	1.7 - 34.0 in/min (Var)	16" - 76" 406mm - 1,930mm	800A
APS021-035	35,000 lb 15,876kg	190,000in/lb 21,467Nm	0.04 - 0.9 RPM (Variable)	60'' 1,524mm	1.7 - 34.0 in/min (Var)	20" - 80" 508mm - 2,032mm	1,500A

1. Based on Head and Tailstock each holding half the listed weight. 2. Max rotational load, including fixturing. Consult with application engineer for assistance with sizing.

Ball Screw has built in "Load Lock". This prevents the load from free falling in the event the motor would ever fail.






orlino

Ontional

APS022 Overview Head & Tailstock



Interactive PDF



•

Align Production System's Head and Tailstock Positioners deliver powered variable-speed rotation in either direction to optimize your fabrication or assembly operation. The product line is designed to optimize your welding, torching, cutting, or cladding operations.

- Capacities of 5,000 lbs.
- Rotational torque of 12,000in/lb
- All electric unit with no hydraulic mess
- Centrally located grounding point for the whole machine



Positioner Benefits

Improve Worker Safety

Eliminate overhead welding and manual positioner, and instead utilize the ease of use of Align Production System's welding positioners.

Ergonomic Benefits

Increase workpiece access by rotating the weldment to the optimal angle for welding.

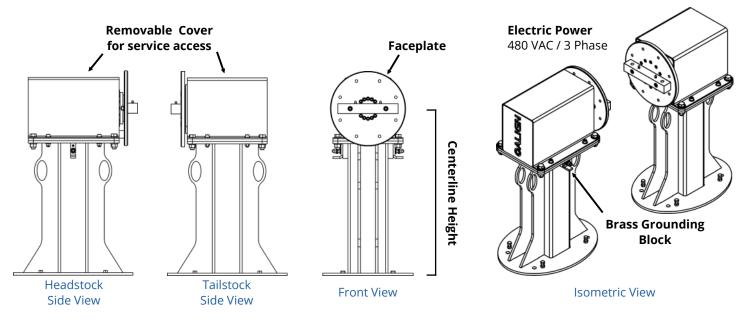
Reduce Downtime & Fatigue

Since the need for manual positioning is eliminated, downtime due to worker fatigue will be drastically reduced while increasing safety.



Interactive PDF

APS022 Specifications Head and Tailstock

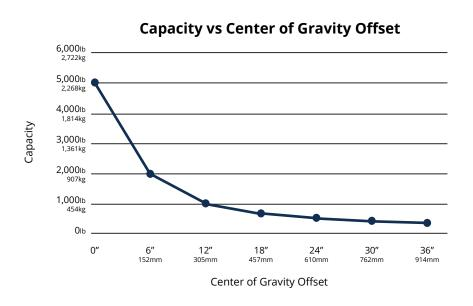


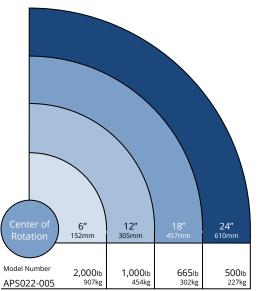
Fixed Head and Tailstock Specifications

Model No.	Capacity	Rota	tional	Centerline Height	Faceplate
APS022	Total ¹	Torque ²	RPM		Diameter
APS022-005	5,000 lbs 2,268kg	12,000in/lbs 1,356Nm	0.6 to 6.0 _{Variable}	33.5″ 851mm	15″ 381mm

1. Based on Head and Tailstock each holding half the listed weight. 2. Max rotational load, including fixturing.

Consult application engineer for assistance with sizing.





All Products

Interactive PDI

Two Axis Welding Positioner



Simplify circular welds and improve worker ergonomics with our Two Axis Welding Positioners - designed for maximizing stability, reducing vibrations, and preventing elastic deformations that may compromise weld quality. Our positioners feature a 115° incline, weight capacities up to 25,000 lbs., and have face diameters up to 76 inches.

- Capacities up to 25,000 lbs.
- **Reduce vibrations and elastic deformations**
- Manual, motor-driven and hydraulic tilt models available
- Reduce cycle times by 45 50% over static positioning

Features & Benefits



Steady Rotation

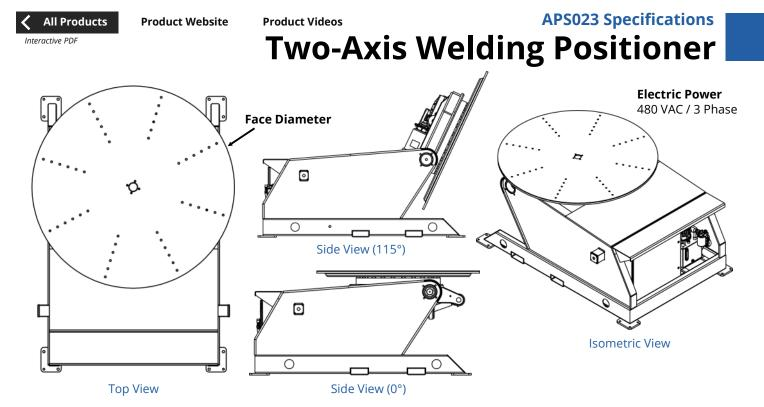
Steady rotation and 115° of tilt to allow the operator to access the weld from the optimal angle and maintain a consistent weld.

Structural Confidence

Feature four radial housings to solidly fix the piece to the positioner during fabrication.

Reduce Fatigue

Designed to improve worker ergonomics, helping to reduce fatigue and downtime.



Two-Axis Welding Positioner Specifications

Model No.	Capacity	Rot	Rotational		Max Tilting	
APS023	Total	Torque	RPM	Travel	Angle	
APS023-003	3,000 lb 1,361kg	750in/lb 85Nm	0.1 to .35 _{Variable}	56″ 1,422mm	115°	
APS023-005	5,000 Ib 2,268kg	1,200 in/lb 136Nm	0.1 to .35 _{Variable}	61″ 1,549mm	115°	
APS023-010	10,000lb 4,536kg	3,700 in/lb 418Nm	0.1 to .35 _{Variable}	66″ 1,676mm	115°	
APS023-015	15,000lb _{6,804kg}	6,250in/lb ^{706Nm}	0.1 to .35 _{Variable}	71″ 1,803mm	115°	
APS023-025	25,000lb 11,340kg	11,800 in/lb 1,333Nm	0.1 to .35 _{Variable}	76″ 1,930mm	115°	

ST040 Overview Pneumatic Pallet Jack

Product Videos

Product Website



Interactive PDF



Effortlessly move and position pallets weighing up to 15,000 lbs. with the Heavy-Duty Pneumatic Pallet Jack. The Pallet Jacks are built to last, featuring full steel construction, and all-pneumatic operation to minimize downtime and part replacement. Because our units are all pneumatic, they offer spark free operation - making them ideal for environments with flammable or explosive elements.

- Capacities up to 15,000 lbs.
- Fork height as low as 3"
- Intuitive hand controls for easy operation
- Spark-free operation is ideal for explosion prone environments

Features & Benefits



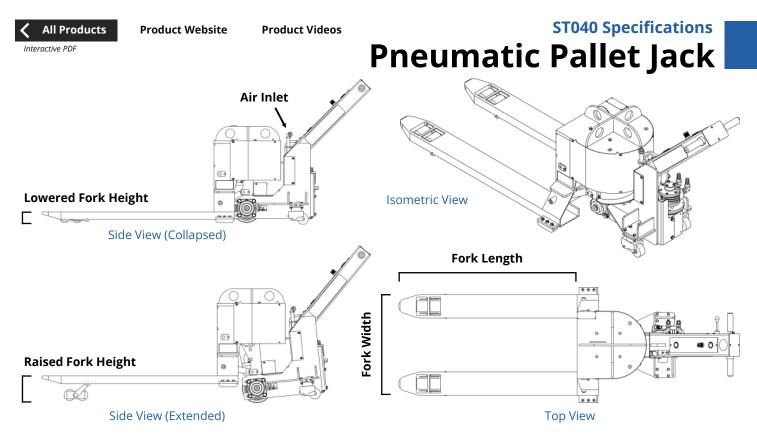
High Capacity

Pneumatic Pallet Jacks reach high capacities of up to 15,000 lbs. Instead of hydraulically lifting heavy loads and pumping the handle, simply use the hand controls to automatically lift the load.



Hand Controls

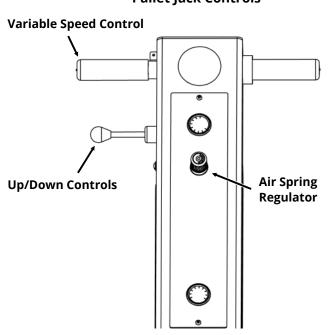
Focus on moving your load instead of your hands. Simple controls make it easy to pick up and guide your load without having to overthink the hand controls.



Pneumatic Pallet Jack Specifications

Model No.	Capacity	Drawbar Force	Fork Size	Fork	Height	Speed	Air Flow
ST040	Total ¹	Total ²	W×L	Lowered	Raised	Max	Avg
ST040-7500	7,500 lb	640lb	27" x 48"	3″	6.75"	50fpm	80 SCFM
	3,402kg	2,847N	686mm x 1,219mm	^{76mm}	171mm	^{15mpm}	2,266L/m
ST040-15000	1 5,000 Ib	2,625lb	32.25" x 73.5"	5.25"	7.25″	40fpm	150 SCFM
	_{6,804kg}	11,677N	819mm x 1,867mm	133mm	184mm	12mpm	4,240L/m

1. With air caster supported loads. 2. Performance based on operation on dry, level floor. For oily or sloping floor, more tractive effort may be required.



Pallet Jack Controls



ST01X Overview Pneumatic Scissor Lift

Product Videos

Product Website

All Products

Interactive PDI

Pneumatic Lift tables are built to withstand the demands of manufacturing. All of our tables feature solid steel cross arms, and are engineered for optimum performance, strength, and durability unsurpassed in the industry. All scissor lifts meet the ANSI MH29.1-2012 design standards. In addition to standalone operation, our lift tables can be integrated into a solution with other equipment.

- Capacities up to 8,000 lbs.
- Vertical stroke of 24" and 25"
- Collapsed height of 8.25"
- Self lubricating Rulon Bushings
- Designed for off-center loading
- ANSI MH29.1-2012 design standards

Common Configuration



Lift with Extended Bolt-on Tops Above shows our oversized table top that bolts on to the lift table. Our Extended Tops are built to your measurements.

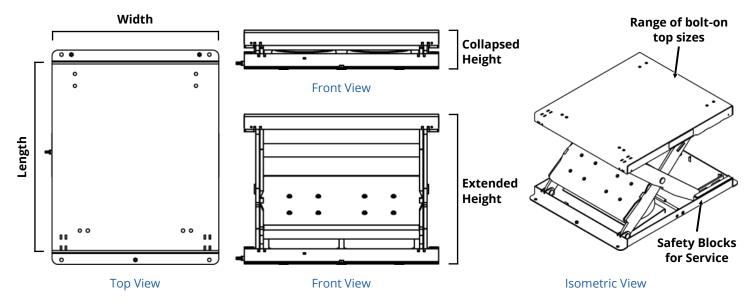


Lift with Pneumatic Tilt Featured above is our Pneumatic Lift Table combined with our Tilt Table. This is often used for part packaging or presentation.



Lift with Mechanical Rotate Putting our Pneumatic Lift Table with our Mechanical Rotate makes for easy rotation of the table top. Interactive PDF

ST01X Specifications Pneumatic Scissor Lift



Pneumatic Lift Specifications

Model No.	Capacity	Arm	Stroke	Height	Base Size		Top Size	
ST01X	Total	Туре		Min - Max	Width	Length	Width	Length
ST014-2448	2,000lb 907kg	Lever	25″ 635mm	8.25" - 33.25" 210mm - 845mm	24″ 610mm	48" 1,219mm	24″ 610mm	48" 1,219mm
ST011-4248	4,000 Ib 1,814kg	Lever	2 5″ 635mm	8.25" - 33.25" 210mm - 845mm	42" 1,067mm	48" 1,219mm	42" 1,067mm	48" 1,219mm
ST012-4848	6,000lb 2,722kg	Direct	24″ 610mm	12" - 36" 305mm - 914mm	48" 1,219mm	48" 1,219mm	48" 1,219mm	48" 1,219mm
ST013-4848	8,000 lb 3,629kg	Direct	24″ 610mm	12" - 36" 305mm - 914mm	48" 1,219mm	48" 1,219mm	48" 1,219mm	48" 1,219mm

Options for the Pneumatic Lifts

Options	Part No.
Hand Control Stand	APS5010-0100
Foot Control Stand	APS5020-0100
Lift Skirt	ST5010
Bolt-on Top	ST5020
Corner Angle Locators	ST5070
Lift Adjustable Riser	ST5030

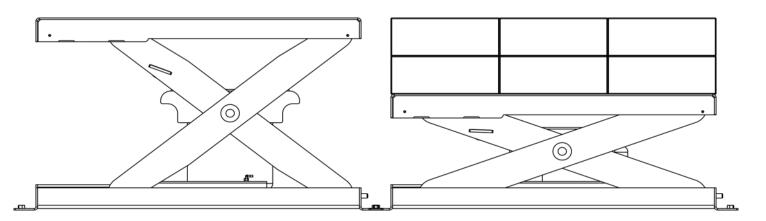
Extended bolt-on top sizes

Model No.	Width Min - Max	Length Min - Max
51017		
ST014-2448	24" - 46" 610mm x 1,168mm	48" - 70" 1,219mm x 1,778mm
ST010-3648	36" - 58" 914mm x 1,473mm	48" - 70" 1,219mm x 1,778mm
ST011-4248	42" - 64" 1,067mm x 1,626mm	48" - 70" 1,219mm x 1,778mm
ST012-4848	48" - 70" 1,219mm x 1,778mm	48" - 70" 1,219mm x 1,778mm
ST013-4848	48" - 70" 1,219mm x 1,778mm	48" - 70" 1,219mm x 1,778mm

All Products

Interactive PDI

ST080 Overview Product Videos Self-Leveling Pneumatic Lift



Self-Leveling Pneumatic Lift tables offer our lift table with a leveling mechanism to ensure the lift is always at the ergonomically correct height. All of our tables feature solid steel cross arms, and are engineered for optimum performance, strength, and durability unsurpassed in the industry.

- Capacities up to 4,000 lbs.
- Vertical stroke of 20"
- Collapsed height of 10"
- Self lubricating Rulon Bushings

Features & Benefits



Ergonomic Loading & Unloading

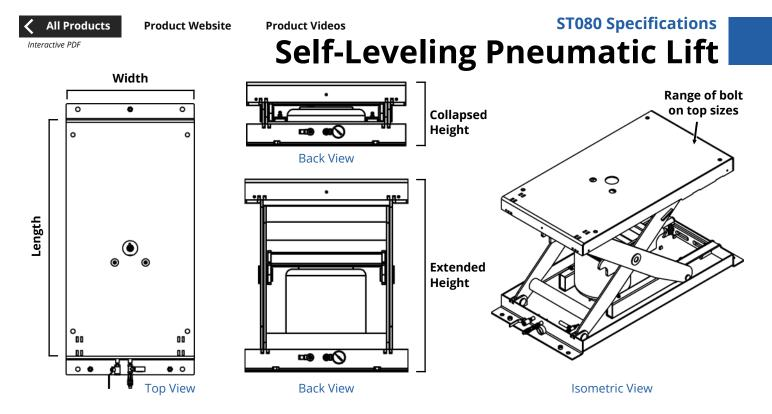
Our Self-Leveling Lift Table automatically adjusts to the set ergonomic height as products are added or removed from the table top, reducing operator strain.

Easily Integrated

Our Self-Leveling Lift Tables can be easily integrated with our Tilt Tables and Mechanical Rotates to create Lift & Tilt, Lift & Rotate, and Lift, Tilt, & Rotate Tables.

Steel Construction

Our Lift Tables are built in Decatur, IL from USA steel with notch & tab construction.



Self-Leveling Pneumatic Lift Specifications

Model No.	Capacity	Arm	Stroke	Height	Base Size		Top Size	
ST080	Total	Туре		Min - Max	Width	Length	Width	Length
ST080-2648	4,000 Ib 1,814kg	Direct	20″ ^{508mm}	10" - 30" 254mm - 762mm	25.75" 654mm	48" 1,219mm	25.75" 654mm	48" 1,219mm

Options for the Self-Leveling Lifts

Options	Part No.
Hand Control Stand	APS5010-0100
Foot Control Stand	APS5020-0100
Lift Skirt	ST5010
Bolt-on Top	ST5020
Corner Angle Locators	ST5070
Lift Adjustable Riser	ST5030

For Lift E	Extended bolt-on top sizes					
Model No.	Width	Length				
ST08X	Min - Max	Min - Max				
ST080-2648	26" - 48" 660mm x 1,219mm	48" - 70" 1,219mm x 1,778mm				

ST02X / ST07X Overview Pneumatic Tilt







Pneumatic tilt tables are designed to be stand-alone or bolt-on configurations with other equipment like our pneumatic lift and mechanical rotates. Safety features include two up-stop chains per actuator, a safety prop for maintenance, corner retainer, safety skirt, and enclosed base pan to protect internal components.

- Capacities up to 6,000 lbs.
- Low down height of 6"
- Available in 30° or 45° angles
- Self-lubricating Rulon Bushings

Non-Invasive Model

Pneumatic Non-Invasive Tilt

Pneumatic Non-Invasive Tilt Tables are designed to maximize space by keeping the load centered over the tilt. The Non-Invasive Tilt Tables can be stand-alone or a bolt-on configuration with other equipment.

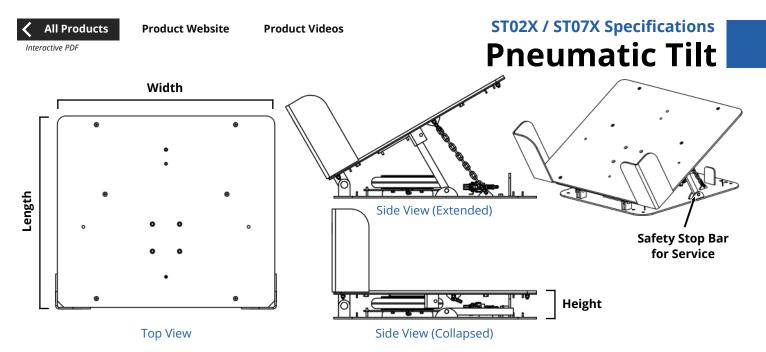
Easily Integrated

Align Production Systems offers a multitude of ergonomic equipment, and our Pneumatic Tilt Tables can be integrated with our other equipment.

Rulon Bushings

To provide longer wear and extended operating life, we use Rulon Bushings with a self-lubricating design and no messy greasing system.

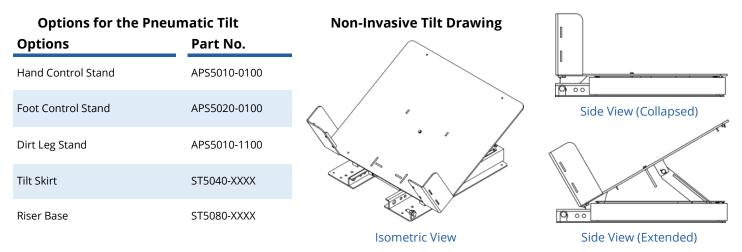




Pneumatic Tilt Specifications

Model No.	Capacity	Tilt Angle	Height	Base Size	Тор	Size
ST02X/ST07X (1)	Total	Degrees	Down	W×L	Width	Length
ST020-XXXX	2,000lb 907kg	30°	6″ 152mm	36" x 44" 914mm - 1,118mm	38" - 62" 965mm - 1,575mm	44" - 56" 1,118mm - 1,422mm
ST022-XXXX	4,000 Ib 1,814kg	30°	6″ 152mm	36" x 44" 914mm - 1,118mm	44" - 62" 1,118mm - 1,575mm	44" - 56" 1,118mm - 1,422mm
ST024-XXXX	6,000lb 2,721kg	30°	6″ 152mm	48" x 48" 1,219mm - 1,219mm	50" - 62" 1,270mm - 1,575mm	50" - 62" 1,270mm - 1,575mm
ST021-XXXX	2,000 Ib ^{907kg}	45°	7″ 178mm	36" x 44" 914mm - 1,118mm	44" - 62" 1,118mm - 1,575mm	44" - 56" 1,118mm - 1,422mm
ST023-XXXX	4,000 Ib 1,814kg	45°	7″ 178mm	42" x 48" 1,067mm - 1,219mm	44" - 62" 1,118mm - 1,575mm	44" - 56" 1,118mm - 1,422mm
ST025-XXXX	6,000lb 2,721kg	45°	7″ 178mm	48" x 48" 1,219mm - 1,219mm	50" - 62" 1,270mm - 1,575mm	50" - 62" 1,270mm - 1,575mm
ST070-XXXX	2,000 Ib ^{907kg}	30°	7″ 178mm	36" x 48" 914mm - 1,219mm	44" - 62" 1,117mm - 1,575mm	50" - 56" 1,270mm - 1,422mm
ST072-XXXX	4,000 lb 1,814kg	30°	7″ 178mm	42" x 50" 1,067mm - 1,270mm	44" - 62" 1,117mm - 1,575mm	50" - 56" 1,270mm - 1,422mm

1. Model Number ST07X are Non-Invasive Pneumatic Tilts.



ST03X Overview Mechanical Rotate



Interactive PDF



Both of Align's Mechanical Rotate options allow for you to easily rotate parts containers or other heavy loads. Offering bolt-on or stand-alone operation, our rotates use sealed, lubricated-for-life slewing bearings or turntable bearings with cam follower supports. Options include pneumatic friction brakes, 90 and 180-degree spring lock pin, riser base with fork pockets and corner locators to hold the container in place.

- Capacities up to 4,000 lbs.
- Low down height of 4"
- Bi-directional 360° rotation
- Simple design and easy installation

Features & Benefits



Integration with Lifts

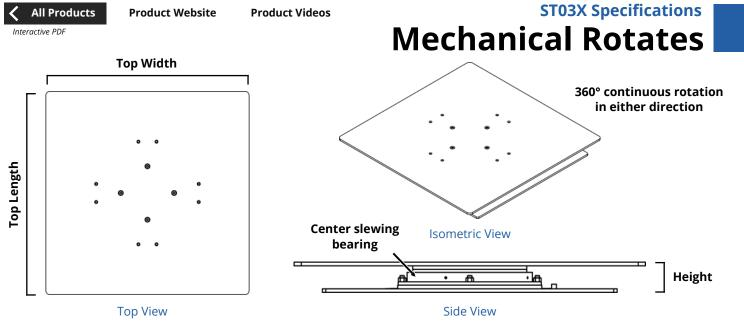
Mechanical Rotates are designed to be easily integrated with our Lift tables, combining the two together to create one system to transform your facility's efficiency and productivity.

Custom Designs

Align Production Systems will work with you to develop and create Mechanical Rotates that meet your facility's needs and wants.

Benefits

Various benefits of using Mechanical Rotates include increased productivity, low initial cost and maintenance, work positioning and ergonomic handling, as well as simple design and easy installation.



Mechanical Rotates Specifications

Model No.	Capacity	Height	Base Size	Тор	Size	Rotation Type
ST03X	Total		WxL	Width	Length	
ST030-XXXX	4,000 Ib 1,814kg	4″ 102mm	42" - 48" 1,067mm - 1,219mm	38" - 62" 965mm - 1,575mm	38" - 62" 965mm - 1,575mm	Slewing Bearing
ST031-XXXX	4,000 Ib 1,814kg	4″ 102mm	42" - 48" 1,067mm - 1,219mm	38" - 62" 965mm - 1,575mm	38" - 62" 965mm - 1,575mm	Turntable Bearing

ST031 Economy Turntable Bearing Rotate

- Medium-duty bearing life cycle
- Minimal biannual maintenance schedule
- Turntable bearing with cam follower support
- OSHA compliant manual pull required for rotation
- Budget-friendly option

Options for Mechanical Rotates

Options	Part No.
Pneumatic Friction Brake Hand	ST5060-0010
Pneumatic Friction Brake Foot	ST5060-0020
90° Spring Lock Pin	ST5060-0030
180° Spring Lock Pin	ST5060-0040
Corner Angle	ST5070-0010
10" Riser Base / Fork Pockets	ST5080-0010

ST030 Heavy Duty Slewing Bearing Rotate

- Extremely long bearing life cycle
- Virtually maintenance free for life of product
- Precision slewing bearing rotation
- Lightweight manual pull required for rotation
- Higher cost for higher quality

Mechanical Rotates with Options 90° and 180° Spring Lock Pin Corner Locators Spring Lock Pin Spring Lock Pin Release

ST05X Overview Hydraulic Scissor Lift

Hydraulic Lifts are built to withstand the demands of manufacturing. All of our tables feature solid steel cross arms, an internal HPU and are engineered for optimum performance, strength, and durability unsurpassed in the industry. All scissor lifts meet the ANSI MH29.1-2012 design standards. In addition to stand-alone operation, our lift tables can be integrated into a solution with other equipment.

- Capacities up to 8,000 lbs.
- Vertical stroke of 32"

Product Videos

Product Website

All Products

Interactive PDI

- Collapsed height as low as 9"
- Self lubricating Rulon Bushings
- Designed for off-center loading

Features & Benefits



Easily Integrated

Hydraulic Lifts can be easily integrated with our Tilt Tables and Mechanical Rotates to create Lift & Tilt, Lift & Rotate, and Lift, Tilt, & Rotate Tables.

Custom Designs

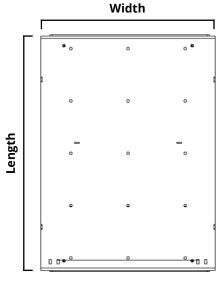
Not seeing a size or weight capacity that meets your needs? Contact our application engineering team for a solution that meets your specification.

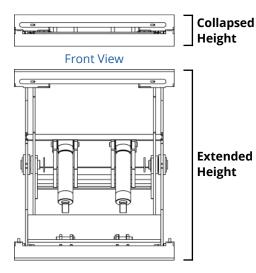
Steel Construction

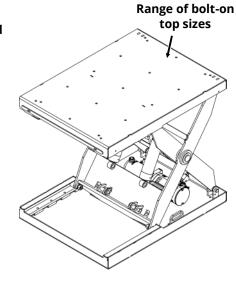
Lift Tables are built in Decatur, IL from USA steel with notch & tab construction.



ST05X Specifications Hydraulic Scissor Lift







Top View

Front View

Isometric View

Hydraulic Lift Specifications

Model No.	Capacity	Arm	Stroke	Height Base Size		e Size	Top Size		
ST05X	Total	Туре		Min - Max	Width	Length	Width	Length	
ST051-3648	4,000 lb 1,814kg	Lever	32″ 813mm	9" - 41" 229mm - 1,041mm	36″ ^{914mm}	48" 1,219mm	36″ 914mm	48" 1,219mm	
ST053-3648	8,000 lb 3,629kg	Lever	32″ 813mm	14" - 48" 356mm - 1,219mm	48″ 1,219mm	50" 1,270mm	48'' 1,219mm	48" 1,219mm	

Options for Hydraulic Lift

Options	Part No.
Hydraulic Lift Skirt	ST5010
Hydraulic Lift Hand Control	ST5090-0010
Hydraulic Lift Foot Control	ST5090-0020
Power Supply 24V DC	ST5090-0030
Power Supply 110 VAC	ST5090-0040
Power Supply 480 VAC	ST5090-0050

Extended bolt-on top sizes

Model No.	Width	Length
ST05X	Min - Max	Min - Max
ST050-3648	36" - 58" 914mm x 1,473mm	48" - 70" 1,219mm x 1,778mm
ST051-3648	36" - 58" 914mm x 1,473mm	48" - 70" 1,219mm x 1,778mm
ST052-3648	40" - 62" 1,016mm x 1,473mm	48" - 70" 1,219mm x 1,778mm
ST053-3648	48" - 70" 1,219mm x 1,778mm	48" - 70" 1,219mm x 1,778mm

APS05X Overview

Product Videos

Product Website

All Products

Interactive PDI

Hydraulic 90° Degree Upender



Prioritize worker safety by eliminating dangerous overhead crane maneuvers by using 90° Upenders in your assembly or fabrication operation. The Upenders are designed to flip heavy or large objects 90° to optimize your product's fabrication or assembly with the push of a button. Upenders not only offer a safe way to flip products, but they also save substantial time over other methods.

- Capacities up to 12,000 lbs.
- Low down height of 12"
- 90° rotation times as low as 30 seconds
- Featuring velocity fuses for safety and load holding valves to suspend loads

Features & Benefits



Counter-Balance Valve

Also known as a load holding valve, the valve safely holds suspended loads in position and prevents run-away or overrunning loads.



Adjustable Leveling Pads Upenders adjustable leveling pads for leveling the upender's deck in the 0° and 90° positions.



Safety and Time Savings Upenders not only offer a safe way to flip products, but they also save substantial time over other methods of flipping products.

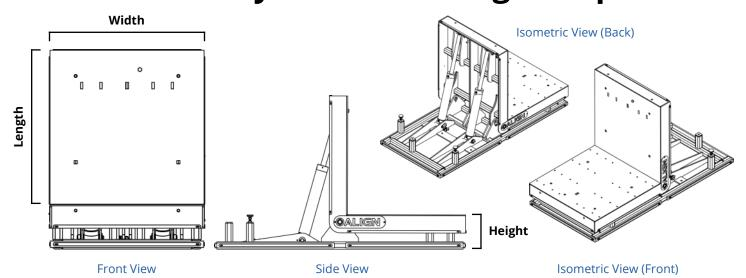


Product Videos



All Products

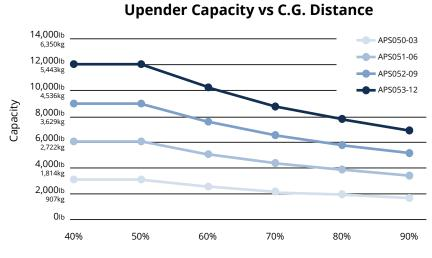
APS05X Specifications Hydraulic 90° Degree Upender



Hydraulic 90 Degree Upender Specifications

Model No.	Capacity	Platform Size		Down Height	90° Rotation Time
APS05X	Total ¹	Width	Length		
APS050-XXXXXX	3,000 lb 1,361kg	36" - 96" 914mm - 2,438mm	36" - 96" 914mm - 2,438mm	12″ 305mm	30 Seconds
APS051-XXXXXX	6,000 lb 2,722kg	48" - 120" 1,219mm - 3,048mm	36" - 120" 914mm - 3,048mm	14″ 356mm	45 Seconds
APS052-XXXXXX	9,000 Ib 4,082kg	60" - 120" 1,524mm - 3,048mm	36" - 120" 914mm - 3,048mm	16″ 406mm	60 Seconds
APS053-XXXXXX	12,000lb 5,443kg	60" - 120" 1,524mm - 3,048mm	48" - 120" 1,219mm - 3,048mm	18″ 457mm	75 Seconds

1. Based on centrally located load



Capacity at % of Length

0 - 50%		60%	70%	80%
Model Number	3,000 lb	2,550ib	2,190ıb	1,950lb
APS050	1,361kg	1,157kg	993kg	885kg
APS051	6,000lb	5,100lb	4,380 lb	3,420lb
	2,722kg	2,313kg	1,987kg	1,551kg
APS052	9,000lb	7,650 lb	6,570lb	5,130ıb
	4,082kg	3,470kg	2,980kg	2,327kg
APS053	12,000lb	10,200lb	8,760lb	6,840lb
	5,443kg	4,627kg	3,973kg	3,103kg

Load Center of Gravity Offset (% of Length)





















REVISION 21.0.1u © 2021 WWW.ALIGNPROD.COM











1.800.888.0018 SALES@ALIGNPROD.COM















